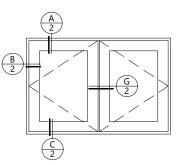
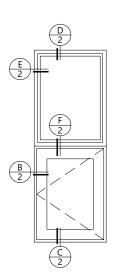


Single Casement

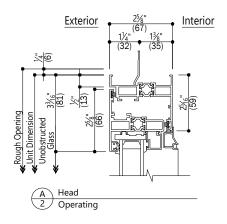


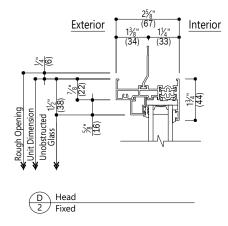
Twin Casement Integral Join

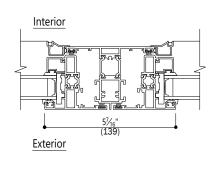


Stationary Over Casement Non-integral Join





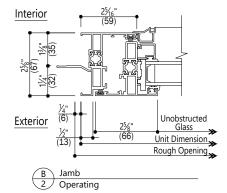


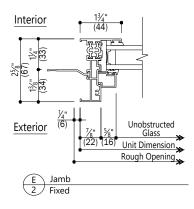


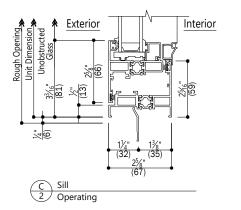
Vertical Integral Join

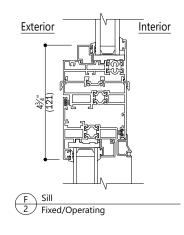
Operating/Operating

G 2







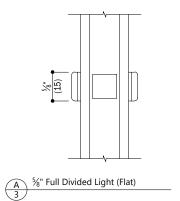


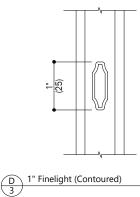
Notes:

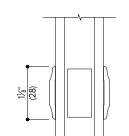
Details have been optimized for use in architectural software and do not match manufacturing specifications. Dimensions in parentheses are in millimeters. Andersen Windows, Inc. reserves the right to change drawing specifications without notice.

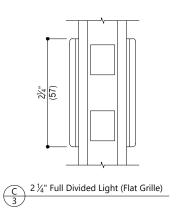
Scale: 3" (76) = 1' (305)











Notes:

Details have been optimized for use in architectural software and do not match manufacturing specifications. Dimensions in parentheses are in millimeters. Andersen Windows, Inc. reserves the right to change drawing specifications without notice.