12/1/23, 4:36 PM Print Preview

Submit Annual Report Package to BPPE



2022 Annual Report

Submit to BPPE

(Printer Friendly Annual Report Instructions Document)

2022 BPPE Annual Report - Submit Annual Report Package to BPPE

2. Institution Code *

Enter valid Institution Code (main location). Only entry of valid Institution Code will auto-populate the read-only Institution Name field in question #3.

13951551

1. Report Year *

2022

3. Institution Name (auto-populated) *

If a valid Institution Code is entered in question #2, the Institution Name will auto-populate. If incorrect Institution Code is entered, you must clear out the Code field in question #2, then enter the correct Institution Code to re-fill the Institution Name with the correct Institution Name.

General Assembly

4. Name of Responsible Officer submitting online Annual Report? *

Christen Bollig

5. Responsible Officer - Phone *

(844) 969-4669

7. Have you completed ONE Institution Data workflow for this Annual Report online submission? *

Yes

9. Have you completed ONE Branch Data workflow PER BRANCH LOCATION for this Annual Report online submission? *

No Branch Locations

6. Responsible Officer - Email 3

compliance@ga.co

8. Have you completed ONE Program Data workflow PER OFFERED PROGRAM for this Annual Report online submission? *

Yes

10. Have you completed ONE Satellite Data workflow PER SATELLITE LOCATION for this Annual Report online submission? *

No Satellite Locations

2022 Annual Report Certification

The certification must be signed by a responsible officer of the institution.

Please note that by signing this document you are assuming responsibility for the information that is contained in the Annual Report.

I certify, under penalty of perjury of the laws of the State of California, that the information and responses submitted in and with the Annual Report are true and complete to the best of my knowledge and belief.

Signature

× Christen Bollig

12/01/2023

School Performance Fact Sheets

Calendar Years 2021 & 2022

© GENERAL ASSEMBLY

Page 1 of 7

SCHOOL PERFORMANCE FACT SHEET CALENDAR YEARS 2021 & 2022

Data Science Bootcamp Online (480 Hours)

Cost of Educational Program

Total charges for the program for students completing on-time in year of 2021: \$15,950 Total charges for the program for students completing on-time in year of 2022: \$15,950 Total charges may be higher for students that do not complete on-time.

Student's Initials	Date	Initial only after you have had sufficient time
		to read and understand the information.

Federal Aid

Students at General Assembly are not eligible for federal student loans. The U.S. Department of Education has determined that this institution does not meet the criteria that would allow its students to participate in federal aid programs.

Student's Initials_	Date	Initial only after yo	u have had sufficient time
		to read and unde	rstand the information.

On-time Completion Rates (Graduation rates)

(includes data for the two calendar years prior to reporting)

Calendar Year	Number of Students Who Began the Program ¹	Students Available for Graduation ²	Number of On-time Graduates ³	On-time Completion Rate ⁴
2021	72	72	62	86%

Student's Initials	Date	Initial only after you have had sufficient time
		to read and understand the information

Job Placement Rates

(includes data for the two calendar years prior to reporting)

Calendar Year	Number of Students Who Began the Program ¹	Number of On-Time Graduates ³	Graduates Available for Employment ⁷	Graduates Employed in the Field ⁹	Placement Rate % Employed in the Field
2021	72	62	62	41	66.13%
2022	49	38	38	24	63.00%



You may obtain from the institution a list of the employment positions determined to be in the field for which a student received education and training by contacting the Admissions team.

Gainful employment categories

(includes data for the two calendar years prior to reporting)

Part Time vs. Full Time Employment

Calendar Graduates Employed Year in the field 20 to 29 hours per week		Graduates Employed in the field at least 30 hours per week	Total Graduates Employed in the Field	
2021	0	41	41	
2022	0	24	24	

Single Position vs. Concurrent Aggregated Positions

Calendar Year	Graduates Employed in field in a single position	Graduates Employed in the field in concurrent aggregated positions	Total Graduates Employed in the Field
2021	41	0	41
2022	24	0	24

Self-Employed/Freelance Positions

Calendar Year	Graduates Employed who are self-employed or working freelance	Total Graduates Employed in the Field
2021	0	41
2022	0	24

Institutional Employment

Calendar	Graduates Employed who are employed by this institution, an employer owned by the institution, or an employer who shares ownership with the institution	Total Graduates Year Employed in the Field
2021	0	41
2022	0	24

Student's Initials______Date_____Initial only after you have had sufficient time to read and understand the information.



License Examination Passage Rates

(includes data for the two calendar years prior to reporting)

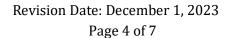
Calendar Year	First Available Exam Date ¹⁴	No of Graduates in Calendar Year	No. of Graduates Taking Exam ¹³	No. who Passed First Available Exam ¹⁶	No. who Failed First Available Exam	Passage Rate ¹⁵
2021	-	-	-	-	-	-
2022	-	-	-	-	-	-

Not applicable. This course does not have any licensure examinations as part of its educational goals.

Student's Initials	Date	Initial only after you have had sufficient time
		to read and understand the information.

Salary and Wage Information

Calendar Year	Graduates Available for Employment	Graduates Employed in the Field	Annual Salary Reported by Graduates Employed in the Field 11			
			\$20,000- \$24,999	\$25,000- \$29,999	\$30,000- \$34,999	
2021	62	41	0	0	1	
2022	38	24	0	0	0	
			\$35,000- \$39,999	\$40,000- \$44,999	\$45,000- \$49,999	
2021	62	41	0	1	1	
2022	38	24	0	0	0	
			\$50,000- \$54,999	\$55,000- \$59,999	\$60,000- \$64,999	
2021	62	41	1	0	0	
2022	38	24	0	0	0	
			\$65,000- \$69,999	\$70,000- \$74,999	\$75,000- \$79,999	
2021	62	41	1	1	3	
2022	38	24	0	0	1	





Calendar Year	Graduates Available for Employment	Graduates Employed in the Field	Annual Salary Reported by Graduates Employed in the Field ¹¹		
			\$80,000- \$84,999	\$85,000- \$89,999	\$90,000- \$94,999
2021	62	41	2	0	0
2022	38	24	1	0	2
			\$95,000- \$99,999	Over \$100,000	No Salary Information Reported
2021	62	41	0	8	21
2022	38	24	1	4	14

			\$80,000- \$84,999	\$85,000- \$89,999	\$90,000- \$94,999
2021	62	41	2	0	0
2022	38	24	1	0	2
			\$95,000- \$99,999	Over \$100,000	No Salary Information Reported
2021	62	41	0	8	21
2022	38	24	1	4	14
Student's Initia	ıls	Date		after you have had understand th	ad sufficient time ne information.
	ces used to substa ne Admissions tean		closures is availab	ole from the sch	ool by
information	et is filed with the l you may have relat passage rates, this	ting to completion	on rates, placemen	nt rates, starting	g salaries, or
answered by 1747 N. Mark	as a student may ha the institution ma ket Blvd., Suite 225 3) 370-7589 or by	y be directed to 5, Sacramento, C	the Bureau for Pr A 95834, www.bp	ivate Postsecon	dary Education a
	nd understand this				
Printed Name	e of Student				
Signature of	Student		Date		

Signature and Title of School Official Date



Page 5 of 7

Definitions

¹ Number of Students Who Began the Program

The number of students who began a program who were scheduled to complete the program within 100% of the published program length within the reporting calendar year and excludes all students who canceled during the cancellation period.

² Students Available for Graduation

The number of students who began the program minus the number of students who have died, been incarcerated, or been called to active military duty.

³ Number of On-Time Graduates

The number of students who completed the program within 100% of the published program length within the reporting calendar year.

⁴ On-Time Completion Rate

The number of on-time graduates divided by the number of students available for graduation.

5 150% Graduates

The number of students who completed the program within 150% of the program length (includes on-time graduates)—not applicable for GA.

⁶ 150% Completion Rate

The number of students who completed the program in the reported calendar year within 150% of the published program length, including on-time graduates, divided by the number of students available for graduation - not applicable for GA.

⁷ Graduates Available for Employment

The number of graduates minus the number of graduates unavailable for employment.

⁸ Graduates Unavailable for Employment

The graduates who, after graduation, die, become incarcerated, are called to active military duty, are international students that leave the United States or do not have a visa allowing employment in the United States, or are continuing their education in an accredited or bureauapproved postsecondary institution.

⁹ Graduates Employed in the Field

Graduates who beginning within six months after a student completes the applicable educational program are gainfully employed, whose employment has been reported, and for whom the institution has documented verification of employment. For occupations for which the state requires passing an examination, the six-month period begins after the announcement of the examination results for the first examination available after a student completes an applicable educational program.



Page 6 of 7

¹⁰ Placement Rate Employed in the Field

Calculated by dividing the number of graduates gainfully employed in the field by the number of graduates available for employment.

¹¹ Salary

As reported by the graduate or graduate's employer.

¹² No Salary Information Reported

The number of graduates for whom, after making reasonable attempts, the school was not able to obtain salary information.

¹³ Number of Graduates Taking Exam

The number of graduates who took the first available exam in the reported calendar year - not applicable for GA.

¹⁴ First Available Exam Date

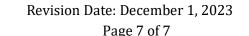
The date for the first available exam after a student completed a program - not applicable for GA.

15 Passage Rate

The rate calculated by dividing the number of graduates who passed the exam by the number of graduates who took the reported licensing exam - not applicable for GA.

¹⁶ Number Who Passed First Available Exam

The number of graduates who took and passed the first available licensing exam after completing the program - not applicable for GA.





Student's Right to Cancel

- 1. Cancellation occurs when the student provides a written notice of cancellation at the address of attendance stated on the enrollment agreement. This can be done by email or by hand delivery. The written notice of cancellation, if sent by mail, is effective when deposited in the mail properly addressed with proper postage.
- 2. The written notice of cancellation need not take any particular form and, however expressed, it is effective if it shows that the student no longer wishes to be bound by the Enrollment Agreement.
- 3. You have the right to cancel your course of instruction, without any penalty or obligation, through attendance at the first-class session (the Course Start Date on p. 1 of Enrollment Agreement) or seven days after enrollment (the execution date of EnrollmentAgreement), whichever comes later.
- 4. If the Enrollment Agreement is canceled, the school will refund any money he/she paid, less the registration and course materials received by the student within 30 days after the notice of cancellation is received.

Student's Initials	Date	Initial only after you have had sufficient time
		to read and understand the information

Page 1 of 7

SCHOOL PERFORMANCE FACT SHEET CALENDAR YEARS 2021 & 2022

Software Engineering Bootcamp Online (420 Hours)

Cost of Educational Program

Total charges for the program for students completing on-time in year of 2021: \$15,950 Total charges for the program for students completing on-time in year of 2022: \$15,950 Total charges may be higher for students that do not complete on-time.

Student's Initials	Date	Initial only after you have had sufficient time
		to read and understand the information.

Federal Aid

Students at General Assembly are not eligible for federal student loans. The U.S. Department of Education has determined that this institution does not meet the criteria that would allow its students to participate in federal aid programs.

Student's Initials	Date	Initial only after you have had sufficient time
		to read and understand the information.

On-time Completion Rates (Graduation rates)

(includes data for the two calendar years prior to reporting)

Calendar Year	Number of Students Who Began the Program ¹	Students Available for Graduation ²	Number of On-time Graduates ³	On-time Completion Rate ⁴
2021	422	422	349	83%

Student's Initials	Date	Initial only after you have had sufficient time
		to read and understand the information

Job Placement Rates

(includes data for the two calendar years prior to reporting)

Calendar Year	Number of Students Who Began the Program ¹	Number of On-Time Graduates ³	Graduates Available for Employment ⁷	Graduates Employed in the Field ⁹	Placement Rate % Employed in the Field
2021	422	349	349	180	51.58%
2022	490	383	373	132	35.00%



You may obtain from the institution a list of the employment positions determined to be in the field for which a student received education and training by contacting the Admissions team.

Gainful employment categories

(includes data for the two calendar years prior to reporting)

Part Time vs. Full Time Employment

Calendar Year	Graduates Employed in the field 20 to 29 hours per week	Graduates Employed in the field at least 30 hours per week	Total Graduates Employed in the Field
2021	0	180	180
2022	18	114	132

Single Position vs. Concurrent Aggregated Positions

Calendar Year	Graduates Employed in field in a single position	Graduates Employed in the field in concurrent aggregated positions	Total Graduates Employed in the Field
2021	180	0	180
2022	132	0	132

Self-Employed/Freelance Positions

Calendar Year	Graduates Employed who are self-employed or working freelance	Total Graduates Employed in the Field
2021	0	180
2022	0	132

Institutional Employment

Calendar	Graduates Employed who are employed by this institution, an employer owned by the institution, or an employer who shares ownership with the institution	Total Graduates Year Employed in the Field
2021	0	180
2022	7	132





License Examination Passage Rates

(includes data for the two calendar years prior to reporting)

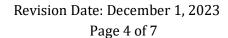
Calendar Year	First Available Exam Date ¹⁴	No of Graduates in Calendar Year	No. of Graduates Taking Exam ¹³	No. who Passed First Available Exam ¹⁶	No. who Failed First Available Exam	Passage Rate ¹⁵
2021	-	-	-	-	-	-
2022	-	-	-	-	_	_

Not applicable. This course does not have any licensure examinations as part of its educational goals.

Student's Initials	Date	Initial only after you have had sufficient time
		to read and understand the information.

Salary and Wage Information

Calendar Year	Graduates Available for Employment	Graduates Employed in the Field	Annual Salary Reported by Graduates Employed in the Field 11		
			\$20,000- \$24,999	\$25,000- \$29,999	\$30,000- \$34,999
2021	349	180	0	0	2
2022	373	132	0	0	0
			\$35,000- \$39,999	\$40,000- \$44,999	\$45,000- \$49,999
2021	349	180	0	2	2
2022	373	132	0	2	1
			\$50,000- \$54,999	\$55,000- \$59,999	\$60,000- \$64,999
2021	349	180	1	2	2
2022	373	132	1	1	1
			\$65,000- \$69,999	\$70,000- \$74,999	\$75,000- \$79,999
2021	349	180	2	5	3
2022	373	132	2	2	5





Calendar Year	Graduates Available for Employment	Graduates Employed in the Field	Annual Salary Reported by Graduates Employed in the Field 11		
			\$80,000- \$84,999	\$85,000- \$89,999	\$90,000- \$94,999
2021	349	180	6	2	1
2022	373	132	3	0	2
			\$95,000- \$99,999	Over \$100,000	No Salary Information Reported
2021	349	180	3	12	111
2022	373	132	0	6	103

				\$80,000- \$84,999	\$85,000- \$89,999	\$90,000- \$94,999
	2021	349	180	6	2	1
	2022	373	132	3	0	2
				\$95,000- \$99,999	Over \$100,000	No Salary Information Reported
	2021	349	180	3	12	111
	2022	373	132	0	6	103
Stu	Student's Initials Date Initial only after you have had sufficient time to read and understand the information.					
		ces used to substa ne Admissions tean		closures is availab	ole from the scho	ool by
ii li	nformation	et is filed with the l you may have relat passage rates, this	ting to completion	on rates, placemer	nt rates, starting	; salaries, or
a 1	Any questions a student may have regarding this fact sheet that have not been satisfactorily answered by the institution may be directed to the Bureau for Private Postsecondary Education at 1747 N. Market Blvd., Suite 225, Sacramento, CA 95834, www.bppe.ca.gov, toll-free telephone number (888) 370-7589 or by fax (916) 263-1897.					
		and understand this eviewed and discus				
P	rinted Nam	e of Student				
S	ignature of	Student		Date		

Signature and Title of School Official Date



Page 5 of 7

Definitions

¹ Number of Students Who Began the Program

The number of students who began a program who were scheduled to complete the program within 100% of the published program length within the reporting calendar year and excludes all students who canceled during the cancellation period.

² Students Available for Graduation

The number of students who began the program minus the number of students who have died, been incarcerated, or been called to active military duty.

³ Number of On-Time Graduates

The number of students who completed the program within 100% of the published program length within the reporting calendar year.

⁴ On-Time Completion Rate

The number of on-time graduates divided by the number of students available for graduation.

5 150% Graduates

The number of students who completed the program within 150% of the program length (includes on-time graduates)—not applicable for GA.

⁶ 150% Completion Rate

The number of students who completed the program in the reported calendar year within 150% of the published program length, including on-time graduates, divided by the number of students available for graduation - not applicable for GA.

⁷ Graduates Available for Employment

The number of graduates minus the number of graduates unavailable for employment.

⁸ Graduates Unavailable for Employment

The graduates who, after graduation, die, become incarcerated, are called to active military duty, are international students that leave the United States or do not have a visa allowing employment in the United States, or are continuing their education in an accredited or bureauapproved postsecondary institution.

⁹ Graduates Employed in the Field

Graduates who beginning within six months after a student completes the applicable educational program are gainfully employed, whose employment has been reported, and for whom the institution has documented verification of employment. For occupations for which the state requires passing an examination, the six-month period begins after the announcement of the examination results for the first examination available after a student completes an applicable educational program.



Page 6 of 7

¹⁰ Placement Rate Employed in the Field

Calculated by dividing the number of graduates gainfully employed in the field by the number of graduates available for employment.

¹¹ Salary

As reported by the graduate or graduate's employer.

¹² No Salary Information Reported

The number of graduates for whom, after making reasonable attempts, the school was not able to obtain salary information.

¹³ Number of Graduates Taking Exam

The number of graduates who took the first available exam in the reported calendar year - not applicable for GA.

¹⁴ First Available Exam Date

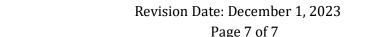
The date for the first available exam after a student completed a program - not applicable for GA.

15 Passage Rate

The rate calculated by dividing the number of graduates who passed the exam by the number of graduates who took the reported licensing exam - not applicable for GA.

¹⁶ Number Who Passed First Available Exam

The number of graduates who took and passed the first available licensing exam after completing the program - not applicable for GA.





Student's Right to Cancel

- 1. Cancellation occurs when the student provides a written notice of cancellation at the address of attendance stated on the enrollment agreement. This can be done by email or by hand delivery. The written notice of cancellation, if sent by mail, is effective when deposited in the mail properly addressed with proper postage.
- 2. The written notice of cancellation need not take any particular form and, however expressed, it is effective if it shows that the student no longer wishes to be bound by the Enrollment Agreement.
- 3. You have the right to cancel your course of instruction, without any penalty or obligation, through attendance at the first-class session (the Course Start Date on p. 1 of Enrollment Agreement) or seven days after enrollment (the execution date of EnrollmentAgreement), whichever comes later.
- 4. If the Enrollment Agreement is canceled, the school will refund any money he/she paid, less the registration and course materials received by the student within 30 days after the notice of cancellation is received.

Student's Initials	Date	Initial only after you have had sufficient time
		to read and understand the information



SCHOOL PERFORMANCE FACT SHEET CALENDAR YEARS 2021 & 2022

User Experience Design Bootcamp Online (480 Hours)

Cost of Educational Program

Total charges for the program for students completing on-time in year of 2021: \$15,950 Total charges for the program for students completing on-time in year of 2022: \$15,950 Total charges may be higher for students that do not complete on-time.

Student's Initials	Date	Initial only after you have had sufficient time to read and understand the information.
Federal Aid		
Students at General As	ssembly are not e	ligible for federal student loans. The U.S. Department of

students to participate in federal aid programs.

Student's Initials

Date

Initial only after you have had sufficient time

Education has determined that this institution does not meet the criteria that would allow its

to read and understand the information.

On-time Completion Rates (Graduation rates)

(includes data for the two calendar years prior to reporting)

Calendar Year	Number of Students Who Began the Program ¹	Students Available for Graduation ²	Number of On-time Graduates ³	On-time Completion Rate ⁴
2021	282	282	258	91%

Student's Initials	Date	Initial only after you have had sufficient time
		to read and understand the information

Job Placement Rates

(includes data for the two calendar years prior to reporting)

Calendar Year	Number of Students Who Began the Program ¹	Number of On-Time Graduates ³	Graduates Available for Employment ⁷	Graduates Employed in the Field ⁹	Placement Rate % Employed in the Field
2021	282	258	258	139	53.88%
2022	266	237	229	80	35.00%



You may obtain from the institution a list of the employment positions determined to be in the field for which a student received education and training by contacting the Admissions team.

Gainful employment categories

(includes data for the two calendar years prior to reporting)

Part Time vs. Full Time Employment

Calendar Year	Graduates Employed in the field 20 to 29 hours per week	Graduates Employed in the field at least 30 hours per week	Total Graduates Employed in the Field
2021	0	139	139
2022	5	75	80

Single Position vs. Concurrent Aggregated Positions

Calendar Year	Graduates Employed in field in a single position	Graduates Employed in the field in concurrent aggregated positions	Total Graduates Employed in the Field
2021	139	0	139
2022	80	0	80

Self-Employed/Freelance Positions

Calendar Year	Graduates Employed who are self-employed or working freelance	Total Graduates Employed in the Field
2021	0	139
2022	0	80

Institutional Employment

Calendar	Graduates Employed who are employed by this institution, an employer owned by the institution, or an employer who shares ownership with the institution	Total Graduates Year Employed in the Field
2021	0	139
2022	0	80

Student's Initials______Date_____Initial only after you have had sufficient time to read and understand the information.



License Examination Passage Rates

(includes data for the two calendar years prior to reporting)


Calendar Year	First Available Exam Date ¹⁴	No of Graduates in Calendar Year	No. of Graduates Taking Exam ¹³	No. who Passed First Available Exam ¹⁶	No. who Failed First Available Exam	Passage Rate ¹⁵
2021	-	-	-	-	-	-
2022	-	-	-	-	-	-

Not applicable. This course does not have any licensure examinations as part of its educational goals.

Student's Initials	Date	Initial only after you have had sufficient time
		to read and understand the information.

Salary and Wage Information

Calendar Year	Graduates Available for Employment	Graduates Employed in the Field	Annual Salary Re	ported by Gradua in the Field ¹¹	tes Employed
			\$20,000- \$24,999	\$25,000- \$29,999	\$30,000- \$34,999
2021	258	139	0	0	1
2022	229	80	0	0	1
			\$35,000- \$39,999	\$40,000- \$44,999	\$45,000- \$49,999
2021	258	139	2	2	0
2022	229	80	0	2	0
			\$50,000- \$54,999	\$55,000- \$59,999	\$60,000- \$64,999
2021	258	139	2	4	2
2022	229	80	0	0	0
			\$65,000- \$69,999	\$70,000- \$74,999	\$75,000- \$79,999
2021	258	139	1	3	2
2022	229	80	0	0	1





Calendar Year	Graduates Available for Employment	Graduates Employed in the Field	Annual Salary Re	ported by Gradua in the Field ¹¹	ates Employed
			\$80,000- \$84,999	\$85,000- \$89,999	\$90,000- \$94,999
2021	258	139	5	3	2
2022	229	80	2	1	0
			\$95,000- \$99,999	Over \$100,000	No Salary Information Reported
2021	258	139	2	16	77
2022	229	80	1	6	61

				\$80,000- \$84,999	\$85,000- \$89,999	\$90,000- \$94,999
	2021	258	139	5	3	2
	2022	229	80	2	1	0
				\$95,000- \$99,999	Over \$100,000	No Salary Information Reported
	2021	258	139	2	16	77
	2022	229	80	1	6	61
Stu	ıdent's Initia	als	_Date		after you have ha	
		rces used to substant the Admissions team	•	closures is availab	ole from the sch	ool by
ir li	nformation	et is filed with the l you may have relat passage rates, this	ing to completion	on rates, placemer	nt rates, starting	salaries, or
a: 1	nswered by 747 N. Mar	ns a student may ha the institution ma ket Blvd., Suite 225 8) 370-7589 or by	y be directed to , Sacramento, C.	the Bureau for Pr A 95834, www.bp	ivate Postsecon	dary Education
		and understand this eviewed and discus				
P	rinted Nam	ne of Student				
S	ignature of	Student		Date		

Signature and Title of School Official Date



Page 5 of 7

Definitions

¹ Number of Students Who Began the Program

The number of students who began a program who were scheduled to complete the program within 100% of the published program length within the reporting calendar year and excludes all students who canceled during the cancellation period.

² Students Available for Graduation

The number of students who began the program minus the number of students who have died, been incarcerated, or been called to active military duty.

³ Number of On-Time Graduates

The number of students who completed the program within 100% of the published program length within the reporting calendar year.

⁴ On-Time Completion Rate

The number of on-time graduates divided by the number of students available for graduation.

5 150% Graduates

The number of students who completed the program within 150% of the program length (includes on-time graduates)—not applicable for GA.

⁶ 150% Completion Rate

The number of students who completed the program in the reported calendar year within 150% of the published program length, including on-time graduates, divided by the number of students available for graduation - not applicable for GA.

⁷ Graduates Available for Employment

The number of graduates minus the number of graduates unavailable for employment.

⁸ Graduates Unavailable for Employment

The graduates who, after graduation, die, become incarcerated, are called to active military duty, are international students that leave the United States or do not have a visa allowing employment in the United States, or are continuing their education in an accredited or bureauapproved postsecondary institution.

⁹ Graduates Employed in the Field

Graduates who beginning within six months after a student completes the applicable educational program are gainfully employed, whose employment has been reported, and for whom the institution has documented verification of employment. For occupations for which the state requires passing an examination, the six-month period begins after the announcement of the examination results for the first examination available after a student completes an applicable educational program.



Page 6 of 7

¹⁰ Placement Rate Employed in the Field

Calculated by dividing the number of graduates gainfully employed in the field by the number of graduates available for employment.

¹¹ Salary

As reported by the graduate or graduate's employer.

¹² No Salary Information Reported

The number of graduates for whom, after making reasonable attempts, the school was not able to obtain salary information.

¹³ Number of Graduates Taking Exam

The number of graduates who took the first available exam in the reported calendar year - not applicable for GA.

¹⁴ First Available Exam Date


The date for the first available exam after a student completed a program - not applicable for GA.

15 Passage Rate

The rate calculated by dividing the number of graduates who passed the exam by the number of graduates who took the reported licensing exam - not applicable for GA.

¹⁶ Number Who Passed First Available Exam

The number of graduates who took and passed the first available licensing exam after completing the program - not applicable for GA.





Student's Right to Cancel

- 1. Cancellation occurs when the student provides a written notice of cancellation at the address of attendance stated on the enrollment agreement. This can be done by email or by hand delivery. The written notice of cancellation, if sent by mail, is effective when deposited in the mail properly addressed with proper postage.
- 2. The written notice of cancellation need not take any particular form and, however expressed, it is effective if it shows that the student no longer wishes to be bound by the Enrollment Agreement.
- 3. You have the right to cancel your course of instruction, without any penalty or obligation, through attendance at the first-class session (the Course Start Date on p. 1 of Enrollment Agreement) or seven days after enrollment (the execution date of EnrollmentAgreement), whichever comes later.
- 4. If the Enrollment Agreement is canceled, the school will refund any money he/she paid, less the registration and course materials received by the student within 30 days after the notice of cancellation is received.

Student's Initials	Date	Initial only after you have had sufficient time
		to read and understand the information



SCHOOL PERFORMANCE FACT SHEET CALENDAR YEARS 2021 & 2022

Data Analytics Bootcamp Online (420 Hours)

Cost of Educational Program

Total charges for the program for students completing on-time in year of 2021: _ Total charges for the program for students completing on-time in year of 2022: \$15,950 Total charges may be higher for students that do not complete on-time.

Student's Initials	Date	Initial only after you have had sufficient time
		to read and understand the information.
Federal Aid		

Students at General Assembly are not eligible for federal student loans. The U.S. Department of Education has determined that this institution does not meet the criteria that would allow its students to participate in federal aid programs.

Student's Initials_	Date_	Initial only after you have had sufficient time
		to read and understand the information.

On-time Completion Rates (Graduation rates)

(includes data for the two calendar years prior to reporting)

Calendar Year	Number of Students Who Began the Program ¹	Students Available for Graduation ²	Number of On-time Graduates ³	On-time Completion Rate ⁴
2021	_	_	_	_
2022	20	20	17	85%

Student's Initials	Date	Initial only after you have had sufficient time
		to read and understand the information.

Job Placement Rates

(includes data for the two calendar years prior to reporting)

Calendar Year	Number of Students Who Began the Program ¹	Number of On-Time Graduates ³	Graduates Available for Employment ⁷	Graduates Employed in the Field ⁹	Placement Rate % Employed in the Field
2021	_	_	_	_	_
2022	20	17	17	8	47.00%



You may obtain from the institution a list of the employment positions determined to be in the field

for which a student received education and training by contacting the Admissions team.

Gainful employment categories

(includes data for the two calendar years prior to reporting)

Part Time vs. Full Time Employment

Calendar Year	Graduates Employed in the field 20 to 29 hours per week	Graduates Employed in the field at least 30 hours per week	Total Graduates Employed in the Field
2021	_	_	_
2022	0	8	8

Single Position vs. Concurrent Aggregated Positions

Calendar Year	Graduates Employed in field in a single position	Graduates Employed in the field in concurrent aggregated positions	Total Graduates Employed in the Field
2021	_	_	_
2022	8	0	8

Self-Employed/Freelance Positions

Calendar Year	Graduates Employed who are self-employed or working freelance	Total Graduates Employed in the Field
2021	_	_
2022	0	8

Institutional Employment

Calendar	Graduates Employed who are employed by this institution, an employer owned by the institution, or an employer who shares ownership with the institution	Total Graduates Year Employed in the Field
2021	_	_
2022	0	8

Student's Initials	Date	Initial only after you have had sufficient time
		to read and understand the information.



License Examination Passage Rates

(includes data for the two calendar years prior to reporting)

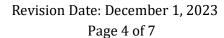
Calendar Year	First Available Exam Date ¹⁴	No of Graduates in Calendar Year	No. of Graduates Taking Exam ¹³	No. who Passed First Available Exam ¹⁶	No. who Failed First Available Exam	Passage Rate ¹⁵
2021	-	-	-	-	-	-
2022	-	-	-	-	-	-

Not applicable. This course does not have any licensure examinations as part of its educational goals.

Student's Initials	Date	Initial only after you have had sufficient time
		to read and understand the information.

Salary and Wage Information

Calendar Year	Graduates Available for Employment	Graduates Employed in the Field	Annual Salary Reported by Graduates Employed in the Field ¹¹		tes Employed
			\$20,000- \$24,999	\$25,000- \$29,999	\$30,000- \$34,999
2021	_	_	0	0	_
2022	17	8	0	0	0
			\$35,000- \$39,999	\$40,000- \$44,999	\$45,000- \$49,999
2021	_	_	_	_	_
2022	17	8	0	0	0
			\$50,000- \$54,999	\$55,000- \$59,999	\$60,000- \$64,999
2021	_	_	_	_	_
2022	17	8	0	0	0
			\$65,000- \$69,999	\$70,000- \$74,999	\$75,000- \$79,999
2021	-	-	-	-	-
2022	17	8	0	0	0



at



Calendar Year	Graduates Available for Employment	Graduates Employed in the Field	Annual Salary Reported by Graduates Employed in the Field 11		
			\$80,000- \$84,999	\$85,000- \$89,999	\$90,000- \$94,999
2021	_	_	_	_	_
2022	17	8	1	0	0
			\$95,000- \$99,999	Over \$100,000	No Salary Information Reported
2021	_	_	_	_	_
2022	17	8	0	0	7

	2021	_	_	_	_	_	
	2022	17	8	0	0	7	
St	udent's Initia	als	Date		after you have ha		e
		rces used to substa ne Admissions team	-	closures is availal	ole from the scho	ool by	
i]	nformation	et is filed with the you may have rela passage rates, thi	ting to completi	on rates, placeme	nt rates, starting	salaries, or	
6	nswered by 1747 N. Mar	ns a student may h the institution maket Blvd., Suite 22 3) 370-7589 or by	ay be directed to 5, Sacramento, C	the Bureau for Pr A 95834, www.bp	ivate Postsecon	dary Education	at
		and understand the viewed and discus					ıt.
]	Printed Nam	e of Student					
(Signature of	Student		Date			

Date

Signature and Title of School Official



Page 5 of 7

Definitions

¹ Number of Students Who Began the Program

The number of students who began a program who were scheduled to complete the program within 100% of the published program length within the reporting calendar year and excludes all students who canceled during the cancellation period.

² Students Available for Graduation

The number of students who began the program minus the number of students who have died, been incarcerated, or been called to active military duty.

³ Number of On-Time Graduates

The number of students who completed the program within 100% of the published program length within the reporting calendar year.

⁴ On-Time Completion Rate

The number of on-time graduates divided by the number of students available for graduation.

5 150% Graduates

The number of students who completed the program within 150% of the program length (includes on-time graduates)—not applicable for GA.

⁶ 150% Completion Rate

The number of students who completed the program in the reported calendar year within 150% of the published program length, including on-time graduates, divided by the number of students available for graduation - not applicable for GA.

⁷ Graduates Available for Employment

The number of graduates minus the number of graduates unavailable for employment.

⁸ Graduates Unavailable for Employment

The graduates who, after graduation, die, become incarcerated, are called to active military duty, are international students that leave the United States or do not have a visa allowing employment in the United States, or are continuing their education in an accredited or bureauapproved postsecondary institution.

⁹ Graduates Employed in the Field

Graduates who beginning within six months after a student completes the applicable educational program are gainfully employed, whose employment has been reported, and for whom the institution has documented verification of employment. For occupations for which the state requires passing an examination, the six-month period begins after the announcement of the examination results for the first examination available after a student completes an applicable educational program.



Page 6 of 7

¹⁰ Placement Rate Employed in the Field

Calculated by dividing the number of graduates gainfully employed in the field by the number of graduates available for employment.

¹¹ Salary

As reported by the graduate or graduate's employer.

¹² No Salary Information Reported

The number of graduates for whom, after making reasonable attempts, the school was not able to obtain salary information.

¹³ Number of Graduates Taking Exam

The number of graduates who took the first available exam in the reported calendar year - not applicable for GA.

¹⁴ First Available Exam Date


The date for the first available exam after a student completed a program - not applicable for GA.

15 Passage Rate

The rate calculated by dividing the number of graduates who passed the exam by the number of graduates who took the reported licensing exam - not applicable for GA.

¹⁶ Number Who Passed First Available Exam

The number of graduates who took and passed the first available licensing exam after completing the program - not applicable for GA.





Student's Right to Cancel

- 1. Cancellation occurs when the student provides a written notice of cancellation at the address of attendance stated on the enrollment agreement. This can be done by email or by hand delivery. The written notice of cancellation, if sent by mail, is effective when deposited in the mail properly addressed with proper postage.
- 2. The written notice of cancellation need not take any particular form and, however expressed, it is effective if it shows that the student no longer wishes to be bound by the Enrollment Agreement.
- 3. You have the right to cancel your course of instruction, without any penalty or obligation, through attendance at the first-class session (the Course Start Date on p. 1 of Enrollment Agreement) or seven days after enrollment (the execution date of EnrollmentAgreement), whichever comes later.
- 4. If the Enrollment Agreement is canceled, the school will refund any money he/she paid, less the registration and course materials received by the student within 30 days after the notice of cancellation is received.

Student's Initials	Date	Initial only after you have had sufficient time
		to read and understand the information



SCHOOL PERFORMANCE FACT SHEET CALENDAR YEARS 2021 & 2022

Data Analytics Short Course Online (40 Hours)

Cost of Educational Program

Total charges for the program for students completing on-time in year of 2021: \$3,950 Total charges for the program for students completing on-time in year of 2022: \$3,950 Total charges may be higher for students that do not complete on-time.

inglier for studen	is that do not complete on time.
Date	Initial only after you have had sufficient time to read and understand the information.
5	eligible for federal student loans. The U.S. Department of titution does not meet the criteria that would allow its rograms.
Date	Initial only after you have had sufficient time to read and understand the information.
	Date

On-time Completion Rates (Graduation rates)

(includes data for the two calendar years prior to reporting)

Calendar Year	Number of Students Who Began the Program ¹	Students Available for Graduation ²	Number of On-time Graduates ³	On-time Completion Rate ⁴
2021	175	175	141	81%
2022	85	85	77	91%

Student's Initials	Date	Initial only after you have had sufficient time
		to read and understand the information

Job Placement Rates

(includes data for the two calendar years prior to reporting)

	endar ear	Number of Students Who Began the Program ¹	Number of On-Time Graduates ³	Graduates Available for Employment ⁷	Graduates Employed in the Field ⁹	Placement Rate % Employed in the Field
2	021	-	-	-	-	-
2	022	-	-	-	-	-

Not applicable. This program does not lead to employment.



If you have any questions about how the data reflected on the above charts was gathered, if you want a list of employment positions determined to be within the field for any specific program for which statistics are reported above, or if you want a list of objective sources of information used to substantiate the salary disclosure reported above, please speak with an Admissions Producer.

Gainful employment categories

(includes data for the two calendar years prior to reporting)

Part Time vs. Full Time Employment

Calendar Year	Graduates Employed in the field 20 to 29 hours per week	Graduates Employed in the field at least 30 hours per week	Total Graduates Employed in the Field
2021	-	-	-
2022	-	-	-

Not applicable. This program does not lead to employment.

Single Position vs. Concurrent Aggregated Positions

Calendar Year	Graduates Employed in field in a single position	Graduates Employed in the field in concurrent aggregated positions	Total Graduates Employed in the Field
2021	-	-	-
2022	-	-	-

Not applicable. This program does not lead to employment.

Self-Employed/Freelance Positions

Calendar Year	Graduates Employed who are self-employed or working freelance	Total Graduates Employed in the Field
2021	-	-
2022	<u>.</u>	-

Not applicable. This program does not lead to employment.

Institutional Employment

Calendar	Graduates Employed who are employed by this institution, an employer owned by the institution, or an employer who shares ownership with the institution	Total Graduates Year Employed in the Field
2021	-	-
2022	-	-

Not applicable. This program does not lead to employment.

Student's Initia	alsDat	te		Initial only after	you	have had sufficient time
General Assembly	San Francisco, CA	+1 (415)) 592-6885	sf@generalassem	b.ly	generalassemb.ly



to read and understand the information.

License Examination Passage Rates

(includes data for the two calendar years prior to reporting)

Calendar Year	First Available Exam Date ¹⁴	No of Graduates in Calendar Year	No. of Graduates Taking Exam ¹³	No. who Passed First Available Exam ¹⁶	No. who Failed First Available Exam	Passage Rate ¹⁵
2021	-	-	-	-	-	-
2022	-	-	-	-	-	-

Not applicable. This course does not have any licensure examinations as part of its educational goals.

Student's Initials	Date	Initial only after you have had sufficient time
		to read and understand the information.

Salary and Wage Information

Calendar	Graduates Available for Employment ⁷	Graduates Employed in the Field ⁹	Annual Salary Reported by Year Graduates Employed in the Field ¹¹
2021	-	-	-
2022			

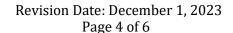
Not applicable. This program does not lead to employment.

Student's Initials	Date	Initial only after you have had sufficient time
		to read and understand the information.

If you have any questions about how the data reflected on the above charts was gathered, if you want a list of employment positions determined to be within the field for any specific program for which statistics are reported above, or if you want a list of objective sources of information used to substantiate the salary disclosure reported above, please speak with an Admissions Producer.

This fact sheet is filed with the Bureau for Private Postsecondary Education. Regardless of any information you may have relating to completion rates, placement rates, starting salaries, or license exam passage rates, this fact sheet contains the information as calculated pursuant to state law.

Any questions a student may have regarding this fact sheet that have not been satisfactorily answered by the institution may be directed to the Bureau for Private Postsecondary Education at 1747 N. Market Blvd., Suite 225, Sacramento, CA 95834, www.bppe.ca.gov, toll- free telephone number (888) 370-7589 or by fax (916) 263-1897.





I have read and understand this School Performance Fact Sheet. The School Performance Fact Sheet was reviewed and discussed with a school official prior to signing an enrollment agreemen			
Printed Name of Student			
Signature of Student	Date		

Date

Definitions

¹ Number of Students Who Began the Program

The number of students who began a program who were scheduled to complete the program within 100% of the published program length within the reporting calendar year and excludes all students who canceled during the cancellation period.

² Students Available for Graduation

Signature and Title of School Official

The number of students who began the program minus the number of students who have died, been incarcerated, or been called to active military duty.

³ Number of On-Time Graduates

The number of students who completed the program within 100% of the published program length within the reporting calendar year.

⁴On-Time Completion Rate

The number of on-time graduates divided by the number of students available for graduation.

5 150% Graduates

The number of students who completed the program within 150% of the program length (includes on-time graduates)—not applicable for GA.

⁶ 150% Completion Rate

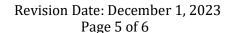
The number of students who completed the program in the reported calendar year within 150% of the published program length, including on-time graduates, divided by the number of students available for graduation - not applicable for GA.

⁷ Graduates Available for Employment

The number of graduates minus the number of graduates unavailable for employment.

⁸ Graduates Unavailable for Employment

The graduates who, after graduation, die, become incarcerated, are called to active military duty, General Assembly | San Francisco, CA | +1 (415) 592-6885 | sf@generalassemb.ly | generalassemb.ly





are international students that leave the United States or do not have a visa allowing employment in the United States, or are continuing their education in an accredited or bureau-approved postsecondary institution.

⁹ Graduates Employed in the Field

Graduates who beginning within six months after a student completes the applicable educational program are gainfully employed, whose employment has been reported, and for whom the institution has documented verification of employment. For occupations for which the state requires passing an examination, the six-month period begins after the announcement of the examination results for the first examination available after a student completes an applicable educational program.

¹⁰ Placement Rate Employed in the Field

Calculated by dividing the number of graduates gainfully employed in the field by the number of graduates available for employment.

¹¹ Salary

As reported by the graduate or graduate's employer.

¹² No Salary Information Reported

The number of graduates for whom, after making reasonable attempts, the school was not able to obtain salary information.

¹³ Number of Graduates Taking Exam

The number of graduates who took the first available exam in the reported calendar year - not applicable for GA.

¹⁴ First Available Exam Date

The date for the first available exam after a student completed a program - not applicable for GA.

¹⁵ Passage Rate

The rate calculated by dividing the number of graduates who passed the exam by the number of graduates who took the reported licensing exam - not applicable for GA.

¹⁶ Number Who Passed First Available Exam

The number of graduates who took and passed the first available licensing exam after completing the program - not applicable for GA.



Student's Right to Cancel

- 1. Cancellation occurs when the student provides a written notice of cancellation at the address of attendance stated on the enrollment agreement. This can be done by email or by hand delivery. The written notice of cancellation, if sent by mail, is effective when deposited in the mail properly addressed with proper postage.
- 2. The written notice of cancellation need not take any particular form and, however expressed, it is effective if it shows that the student no longer wishes to be bound by the Enrollment Agreement.
- 3. You have the right to cancel your course of instruction, without any penalty or obligation, through attendance at the first-class session (the Course Start Date on p. 1 of Enrollment Agreement) or seven days after enrollment (the execution date of EnrollmentAgreement), whichever comes later.
- 4. If the Enrollment Agreement is canceled, the school will refund any money he/she paid, less the registration and course materials received by the student within 30 days after the notice of cancellation is received.

Student's Initials	Date	Initial only after you have had sufficient time
		to read and understand the information.



SCHOOL PERFORMANCE FACT SHEET CALENDAR YEARS 2021 & 2022

Data Science Short Course Online (60 Hours)

Cost of Educational Program

Total charges for the program for students completing on-time in year of 2021: \$3,950 Total charges for the program for students completing on-time in year of 2022: \$3,950 Total charges may be higher for students that do not complete on-time.

Total charges may be	ingher for stadem	is that do not complete on time.
Student's Initials	Date	Initial only after you have had sufficient time to read and understand the information.
	nined that this inst	ligible for federal student loans. The U.S. Department of citution does not meet the criteria that would allow its ograms.
Student's Initials	Date	Initial only after you have had sufficient time to read and understand the information.

On-time Completion Rates (Graduation rates)

(includes data for the two calendar years prior to reporting)

C	Calendar Year	Number of Students Who Began the Program ¹	Students Available for Graduation ²	Number of On-time Graduates ³	On-time Completion Rate ⁴
	2021	72	72	53	74%
	2022	21	21	19	90%

Student's Initials	Date	Initial only after you have had sufficient time
		to read and understand the information

Job Placement Rates

(includes data for the two calendar years prior to reporting)

Calend Yea		Number of Students Who Began the Program ¹	Number of On-Time Graduates ³	Graduates Available for Employment ⁷	Graduates Employed in the Field ⁹	Placement Rate % Employed in the Field
202	21	-	-	-	-	-
20	22	-	-	-	-	-



If you have any questions about how the data reflected on the above charts was gathered, if you want a list of employment positions determined to be within the field for any specific program for which statistics are reported above, or if you want a list of objective sources of information used to substantiate the salary disclosure reported above, please speak with an Admissions Producer.

Gainful employment categories

(includes data for the two calendar years prior to reporting)

Part Time vs. Full Time Employment

Calendar Year	Graduates Employed in the field 20 to 29 hours per week	Graduates Employed in the field at least 30 hours per week	Total Graduates Employed in the Field
2021	-	-	-
2022	-	-	-

Not applicable. This program does not lead to employment.

Single Position vs. Concurrent Aggregated Positions

Calendar Year	Graduates Employed in field in a single position	Graduates Employed in the field in concurrent aggregated positions	Total Graduates Employed in the Field
2021	-	-	-
2022	-	-	-

Not applicable. This program does not lead to employment.

Self-Employed/Freelance Positions

Calendar Year	Graduates Employed who are self-employed or working freelance	Total Graduates Employed in the Field
2021	-	-
2022	<u>.</u>	-

Not applicable. This program does not lead to employment.

Institutional Employment

Calendar	Graduates Employed who are employed by this institution, an employer owned by the institution, or an employer who shares ownership with the institution	Total Graduates Year Employed in the Field
2021	-	-
2022	-	-

Student's Initia	lsDate		Initial only	, after you	have had suffice	cient time
General Assembly	San Francisco, CA	+1 (415) 592-6	385 sf@genera	llassemb.ly	generalassemb.ly	7



to read and understand the information.

License Examination Passage Rates

(includes data for the two calendar years prior to reporting)

Calendar Year	First Available Exam Date ¹⁴	No of Graduates in Calendar Year	No. of Graduates Taking Exam ¹³	No. who Passed First Available Exam ¹⁶	No. who Failed First Available Exam	Passage Rate ¹⁵
2021	-	-	-	-	-	-
2022	-	-	-	-	-	-

Not applicable. This course does not have any licensure examinations as part of its educational goals.

Student's Initials	Date	Initial only after you have had sufficient time
		to read and understand the information.

Salary and Wage Information

Calendar	Graduates Available for Employment ⁷	Graduates Employed in the Field ⁹	Annual Salary Reported by Year Graduates Employed in the Field ¹¹
2021	-	-	-
2022			


Not applicable. This program does not lead to employment.

Student's Initials	Date	Initial only after you have had sufficient time
		to read and understand the information.

If you have any questions about how the data reflected on the above charts was gathered, if you want a list of employment positions determined to be within the field for any specific program for which statistics are reported above, or if you want a list of objective sources of information used to substantiate the salary disclosure reported above, please speak with an Admissions Producer.

This fact sheet is filed with the Bureau for Private Postsecondary Education. Regardless of any information you may have relating to completion rates, placement rates, starting salaries, or license exam passage rates, this fact sheet contains the information as calculated pursuant to state law.

Any questions a student may have regarding this fact sheet that have not been satisfactorily answered by the institution may be directed to the Bureau for Private Postsecondary Education at 1747 N. Market Blvd., Suite 225, Sacramento, CA 95834, www.bppe.ca.gov, toll- free telephone number (888) 370-7589 or by fax (916) 263-1897.





I have read and understand this School Performance Fact Sheet. The School Performance Fact Sheet was reviewed and discussed with a school official prior to signing an enrollment agreemen			
Printed Name of Student			
Signature of Student	Date		

Date

Definitions

¹ Number of Students Who Began the Program

The number of students who began a program who were scheduled to complete the program within 100% of the published program length within the reporting calendar year and excludes all students who canceled during the cancellation period.

² Students Available for Graduation

Signature and Title of School Official

The number of students who began the program minus the number of students who have died, been incarcerated, or been called to active military duty.

³ Number of On-Time Graduates

The number of students who completed the program within 100% of the published program length within the reporting calendar year.

⁴On-Time Completion Rate

The number of on-time graduates divided by the number of students available for graduation.

5 150% Graduates

The number of students who completed the program within 150% of the program length (includes on-time graduates)—not applicable for GA.

⁶ 150% Completion Rate


The number of students who completed the program in the reported calendar year within 150% of the published program length, including on-time graduates, divided by the number of students available for graduation - not applicable for GA.

⁷ Graduates Available for Employment

The number of graduates minus the number of graduates unavailable for employment.

⁸ Graduates Unavailable for Employment

The graduates who, after graduation, die, become incarcerated, are called to active military duty, General Assembly | San Francisco, CA | +1 (415) 592-6885 | sf@generalassemb.ly | generalassemb.ly





are international students that leave the United States or do not have a visa allowing employment in the United States, or are continuing their education in an accredited or bureauapproved postsecondary institution.

⁹ Graduates Employed in the Field

Graduates who beginning within six months after a student completes the applicable educational program are gainfully employed, whose employment has been reported, and for whom the institution has documented verification of employment. For occupations for which the state requires passing an examination, the six-month period begins after the announcement of the examination results for the first examination available after a student completes an applicable educational program.

¹⁰ Placement Rate Employed in the Field

Calculated by dividing the number of graduates gainfully employed in the field by the number of graduates available for employment.

¹¹ Salary

As reported by the graduate or graduate's employer.

¹² No Salary Information Reported

The number of graduates for whom, after making reasonable attempts, the school was not able to obtain salary information.

¹³ Number of Graduates Taking Exam

The number of graduates who took the first available exam in the reported calendar year - not applicable for GA.

¹⁴ First Available Exam Date

The date for the first available exam after a student completed a program - not applicable for GA.

¹⁵ Passage Rate

The rate calculated by dividing the number of graduates who passed the exam by the number of graduates who took the reported licensing exam - not applicable for GA.

¹⁶ Number Who Passed First Available Exam

The number of graduates who took and passed the first available licensing exam after completing the program - not applicable for GA.



Student's Right to Cancel

- 1. Cancellation occurs when the student provides a written notice of cancellation at the address of attendance stated on the enrollment agreement. This can be done by email or by hand delivery. The written notice of cancellation, if sent by mail, is effective when deposited in the mail properly addressed with proper postage.
- 2. The written notice of cancellation need not take any particular form and, however expressed, it is effective if it shows that the student no longer wishes to be bound by the Enrollment Agreement.
- 3. You have the right to cancel your course of instruction, without any penalty or obligation, through attendance at the first-class session (the Course Start Date on p. 1 of Enrollment Agreement) or seven days after enrollment (the execution date of Enrollment Agreement), whichever comes later.
- 4. If the Enrollment Agreement is canceled, the school will refund any money he/she paid, less the registration and course materials received by the student within 30 days after the notice of cancellation is received.

Student's Initials	Date	Initial only after you have had sufficient time
		to read and understand the information.



SCHOOL PERFORMANCE FACT SHEET CALENDAR YEARS 2021 & 2022

Digital Marketing Short Course Online (40 Hours)

Cost of Educational Program

Total charges for the program for students completing on-time in year of 2021: \$3,950 Total charges for the program for students completing on-time in year of 2022: \$3,950 Total charges may be higher for students that do not complete on-time.

Student's Initials	Date	Initial only after you have had sufficient time to read and understand the information.
	nined that this inst	ligible for federal student loans. The U.S. Department of citution does not meet the criteria that would allow its ograms.
Student's Initials	Date	Initial only after you have had sufficient time to read and understand the information.

On-time Completion Rates (Graduation rates)

(includes data for the two calendar years prior to reporting)

Calendar Year	Number of Students Who Began the Program ¹	Students Available for Graduation ²	Number of On-time Graduates ³	On-time Completion Rate ⁴
2021	114	114	101	89%
2022	40	40	33	83%

Student's Initials	Date	Initial only after you have had sufficient time
		to read and understand the information

Job Placement Rates

(includes data for the two calendar years prior to reporting)

	endar ear	Number of Students Who Began the Program ¹	Number of On-Time Graduates ³	Graduates Available for Employment ⁷	Graduates Employed in the Field ⁹	Placement Rate % Employed in the Field
2	021	-	-	-	-	-
2	022	-	-	-	-	-



If you have any questions about how the data reflected on the above charts was gathered, if you want a list of employment positions determined to be within the field for any specific program for which statistics are reported above, or if you want a list of objective sources of information used to substantiate the salary disclosure reported above, please speak with an Admissions Producer.

Gainful employment categories

(includes data for the two calendar years prior to reporting)

Part Time vs. Full Time Employment

Calendar Year	Graduates Employed in the field 20 to 29 hours per week	Graduates Employed in the field at least 30 hours per week	Total Graduates Employed in the Field
2021	-	-	-
2022	-	-	-

Not applicable. This program does not lead to employment.

Single Position vs. Concurrent Aggregated Positions

Calendar Year	Graduates Employed in field in a single position	Graduates Employed in the field in concurrent aggregated positions	Total Graduates Employed in the Field
2021	-	-	-
2022	-	-	-

Not applicable. This program does not lead to employment.

Self-Employed/Freelance Positions

Calendar Year	Graduates Employed who are self-employed or working freelance	Total Graduates Employed in the Field
2021	-	-
2022	<u>.</u>	-

Not applicable. This program does not lead to employment.

Institutional Employment

Calendar Graduates Employed who are employed by this institution, an employer owned by the institution, or an employer who shares ownership with the institution		Total Graduates Year Employed in the Field
2021	-	-
2022	-	-

Student's Initia	lsDate		Initial only	, after you	have had suffice	cient time
General Assembly	San Francisco, CA	+1 (415) 592-6	385 sf@genera	llassemb.ly	generalassemb.ly	7



to read and understand the information.

License Examination Passage Rates

(includes data for the two calendar years prior to reporting)

Calendar Year	First Available Exam Date ¹⁴	No of Graduates in Calendar Year	No. of Graduates Taking Exam ¹³	No. who Passed First Available Exam ¹⁶	No. who Failed First Available Exam	Passage Rate ¹⁵
2021	-	-	-	-	-	-
2022	-	-	-	-	-	-

Not applicable. This course does not have any licensure examinations as part of its educational goals.

Student's Initials	Date	Initial only after you have had sufficient time
		to read and understand the information.

Salary and Wage Information

Calendar	Graduates Available for Employment ⁷	Graduates Employed in the Field ⁹	Annual Salary Reported by Year Graduates Employed in the Field ¹¹
2021	-	-	-
2022			


Not applicable. This program does not lead to employment.

Student's Initials	Date	Initial only after you have had sufficient time
		to read and understand the information.

If you have any questions about how the data reflected on the above charts was gathered, if you want a list of employment positions determined to be within the field for any specific program for which statistics are reported above, or if you want a list of objective sources of information used to substantiate the salary disclosure reported above, please speak with an Admissions Producer.

This fact sheet is filed with the Bureau for Private Postsecondary Education. Regardless of any information you may have relating to completion rates, placement rates, starting salaries, or license exam passage rates, this fact sheet contains the information as calculated pursuant to state law.

Any questions a student may have regarding this fact sheet that have not been satisfactorily answered by the institution may be directed to the Bureau for Private Postsecondary Education at 1747 N. Market Blvd., Suite 225, Sacramento, CA 95834, www.bppe.ca.gov, toll- free telephone number (888) 370-7589 or by fax (916) 263-1897.





I have read and understand this School Performance Fact Sheet. The School Performance Fact Sheet was reviewed and discussed with a school official prior to signing an enrollment agreem						
Printed Name of Student						
Signature of Student	Date					

Date

Definitions

¹ Number of Students Who Began the Program

The number of students who began a program who were scheduled to complete the program within 100% of the published program length within the reporting calendar year and excludes all students who canceled during the cancellation period.

² Students Available for Graduation

Signature and Title of School Official

The number of students who began the program minus the number of students who have died, been incarcerated, or been called to active military duty.

³ Number of On-Time Graduates

The number of students who completed the program within 100% of the published program length within the reporting calendar year.

⁴On-Time Completion Rate

The number of on-time graduates divided by the number of students available for graduation.

5 150% Graduates

The number of students who completed the program within 150% of the program length (includes on-time graduates)—not applicable for GA.

⁶ 150% Completion Rate


The number of students who completed the program in the reported calendar year within 150% of the published program length, including on-time graduates, divided by the number of students available for graduation - not applicable for GA.

⁷ Graduates Available for Employment

The number of graduates minus the number of graduates unavailable for employment.

⁸ Graduates Unavailable for Employment

The graduates who, after graduation, die, become incarcerated, are called to active military duty, General Assembly | San Francisco, CA | +1 (415) 592-6885 | sf@generalassemb.ly | generalassemb.ly





are international students that leave the United States or do not have a visa allowing employment in the United States, or are continuing their education in an accredited or bureauapproved postsecondary institution.

⁹ Graduates Employed in the Field

Graduates who beginning within six months after a student completes the applicable educational program are gainfully employed, whose employment has been reported, and for whom the institution has documented verification of employment. For occupations for which the state requires passing an examination, the six-month period begins after the announcement of the examination results for the first examination available after a student completes an applicable educational program.

¹⁰ Placement Rate Employed in the Field

Calculated by dividing the number of graduates gainfully employed in the field by the number of graduates available for employment.

¹¹ Salary

As reported by the graduate or graduate's employer.

¹² No Salary Information Reported

The number of graduates for whom, after making reasonable attempts, the school was not able to obtain salary information.

¹³ Number of Graduates Taking Exam

The number of graduates who took the first available exam in the reported calendar year - not applicable for GA.

¹⁴ First Available Exam Date

The date for the first available exam after a student completed a program - not applicable for GA.

¹⁵ Passage Rate

The rate calculated by dividing the number of graduates who passed the exam by the number of graduates who took the reported licensing exam - not applicable for GA.

¹⁶ Number Who Passed First Available Exam

The number of graduates who took and passed the first available licensing exam after completing the program - not applicable for GA.



Student's Right to Cancel

- 1. Cancellation occurs when the student provides a written notice of cancellation at the address of attendance stated on the enrollment agreement. This can be done by email or by hand delivery. The written notice of cancellation, if sent by mail, is effective when deposited in the mail properly addressed with proper postage.
- 2. The written notice of cancellation need not take any particular form and, however expressed, it is effective if it shows that the student no longer wishes to be bound by the Enrollment Agreement.
- 3. You have the right to cancel your course of instruction, without any penalty or obligation, through attendance at the first-class session (the Course Start Date on p. 1 of Enrollment Agreement) or seven days after enrollment (the execution date of Enrollment Agreement), whichever comes later.
- 4. If the Enrollment Agreement is canceled, the school will refund any money he/she paid, less the registration and course materials received by the student within 30 days after the notice of cancellation is received.

Student's Initials	Date	Initial only after you have had sufficient time
		to read and understand the information.



SCHOOL PERFORMANCE FACT SHEET CALENDAR YEARS 2021 & 2022

Front-End Web Development Short Course Online (60 Hours)

Cost of Educational Program

Total charges for the program for students completing on-time in year of 2021: \$3,950 Total charges for the program for students completing on-time in year of 2022: \$3,950 Total charges may be higher for students that do not complete on-time.

Total charges may be	ingher for student	s that do not complete on time.
Student's Initials	Date	Initial only after you have had sufficient time to read and understand the information.
Federal Aid		
		ligible for federal student loans. The U.S. Department of citution does not meet the criteria that would allow its
students to participat		
Student's Initials	Date	Initial only after you have had sufficient time to read and understand the information.

On-time Completion Rates (Graduation rates)

(includes data for the two calendar years prior to reporting)

Calendar Year	Number of Students Who Began the Program ¹	Students Available for Graduation ²	Number of On-time Graduates ³	On-time Completion Rate ⁴
2021	71	71	61	86%
2022	51	51	39	76%

Student's Initials	Date	Initial only after you have had sufficient time
		to read and understand the information.

Job Placement Rates

(includes data for the two calendar years prior to reporting)

	endar ear	Number of Students Who Began the Program ¹	Number of On-Time Graduates ³	Graduates Available for Employment ⁷	Graduates Employed in the Field ⁹	Placement Rate % Employed in the Field
2	021	-	-	-	-	-
2	022	-	-	-	-	-



If you have any questions about how the data reflected on the above charts was gathered, if you want a list of employment positions determined to be within the field for any specific program for which statistics are reported above, or if you want a list of objective sources of information used to substantiate the salary disclosure reported above, please speak with an Admissions Producer.

Gainful employment categories

(includes data for the two calendar years prior to reporting)

Part Time vs. Full Time Employment

Calendar Year	Graduates Employed in the field 20 to 29 hours per week	Graduates Employed in the field at least 30 hours per week	Total Graduates Employed in the Field
2021	-	-	-
2022	-	-	-

Not applicable. This program does not lead to employment.

Single Position vs. Concurrent Aggregated Positions

Calendar Year	Graduates Employed in field in a single position	Graduates Employed in the field in concurrent aggregated positions	Total Graduates Employed in the Field
2021	-	-	-
2022	-	-	-

Not applicable. This program does not lead to employment.

Self-Employed/Freelance Positions

Calendar Year	Graduates Employed who are self-employed or working freelance	Total Graduates Employed in the Field
2021	-	-
2022	<u>.</u>	-

Not applicable. This program does not lead to employment.

Institutional Employment

Calendar	Graduates Employed who are employed by this institution, an employer owned by the institution, or an employer who shares ownership with the institution	Total Graduates Year Employed in the Field
2021	-	-
2022	-	-

Student's Initia	lsDate		Initial only	, after you	have had suffice	cient time
General Assembly	San Francisco, CA	+1 (415) 592-6	385 sf@genera	llassemb.ly	generalassemb.ly	7



to read and understand the information.

License Examination Passage Rates

(includes data for the two calendar years prior to reporting)

Calendar Year	First Available Exam Date ¹⁴	No of Graduates in Calendar Year	No. of Graduates Taking Exam ¹³	No. who Passed First Available Exam ¹⁶	No. who Failed First Available Exam	Passage Rate ¹⁵
2021	-	-	-	-	-	-
2022	-	-	-	-	-	-

Not applicable. This course does not have any licensure examinations as part of its educational goals.

Student's Initials	Date	Initial only after you have had sufficient time
		to read and understand the information.

Salary and Wage Information

Calendar	Graduates Available for Employment ⁷	Graduates Employed in the Field ⁹	Annual Salary Reported by Year Graduates Employed in the Field ¹¹
2021	-	-	-
2022			


Not applicable. This program does not lead to employment.

Student's Initials	Date	Initial only after you have had sufficient time
		to read and understand the information.

If you have any questions about how the data reflected on the above charts was gathered, if you want a list of employment positions determined to be within the field for any specific program for which statistics are reported above, or if you want a list of objective sources of information used to substantiate the salary disclosure reported above, please speak with an Admissions Producer.

This fact sheet is filed with the Bureau for Private Postsecondary Education. Regardless of any information you may have relating to completion rates, placement rates, starting salaries, or license exam passage rates, this fact sheet contains the information as calculated pursuant to state law.

Any questions a student may have regarding this fact sheet that have not been satisfactorily answered by the institution may be directed to the Bureau for Private Postsecondary Education at 1747 N. Market Blvd., Suite 225, Sacramento, CA 95834, www.bppe.ca.gov, toll- free telephone number (888) 370-7589 or by fax (916) 263-1897.





I have read and understand this School Performance Fact Sheet. The School Performance Fac Sheet was reviewed and discussed with a school official prior to signing an enrollment agree					
Printed Name of Student					
Signature of Student	Date				

Date

Definitions

¹ Number of Students Who Began the Program

The number of students who began a program who were scheduled to complete the program within 100% of the published program length within the reporting calendar year and excludes all students who canceled during the cancellation period.

² Students Available for Graduation

Signature and Title of School Official

The number of students who began the program minus the number of students who have died, been incarcerated, or been called to active military duty.

³ Number of On-Time Graduates

The number of students who completed the program within 100% of the published program length within the reporting calendar year.

⁴On-Time Completion Rate

The number of on-time graduates divided by the number of students available for graduation.

5 150% Graduates

The number of students who completed the program within 150% of the program length (includes on-time graduates)—not applicable for GA.

⁶ 150% Completion Rate


The number of students who completed the program in the reported calendar year within 150% of the published program length, including on-time graduates, divided by the number of students available for graduation - not applicable for GA.

⁷ Graduates Available for Employment

The number of graduates minus the number of graduates unavailable for employment.

⁸ Graduates Unavailable for Employment

The graduates who, after graduation, die, become incarcerated, are called to active military duty, General Assembly | San Francisco, CA | +1 (415) 592-6885 | sf@generalassemb.ly | generalassemb.ly





are international students that leave the United States or do not have a visa allowing employment in the United States, or are continuing their education in an accredited or bureauapproved postsecondary institution.

⁹ Graduates Employed in the Field

Graduates who beginning within six months after a student completes the applicable educational program are gainfully employed, whose employment has been reported, and for whom the institution has documented verification of employment. For occupations for which the state requires passing an examination, the six-month period begins after the announcement of the examination results for the first examination available after a student completes an applicable educational program.

¹⁰ Placement Rate Employed in the Field

Calculated by dividing the number of graduates gainfully employed in the field by the number of graduates available for employment.

¹¹ Salary

As reported by the graduate or graduate's employer.

¹² No Salary Information Reported

The number of graduates for whom, after making reasonable attempts, the school was not able to obtain salary information.

¹³ Number of Graduates Taking Exam

The number of graduates who took the first available exam in the reported calendar year - not applicable for GA.

¹⁴ First Available Exam Date

The date for the first available exam after a student completed a program - not applicable for GA.

¹⁵ Passage Rate

The rate calculated by dividing the number of graduates who passed the exam by the number of graduates who took the reported licensing exam - not applicable for GA.

¹⁶ Number Who Passed First Available Exam

The number of graduates who took and passed the first available licensing exam after completing the program - not applicable for GA.



Student's Right to Cancel

- 1. Cancellation occurs when the student provides a written notice of cancellation at the address of attendance stated on the enrollment agreement. This can be done by email or by hand delivery. The written notice of cancellation, if sent by mail, is effective when deposited in the mail properly addressed with proper postage.
- 2. The written notice of cancellation need not take any particular form and, however expressed, it is effective if it shows that the student no longer wishes to be bound by the Enrollment Agreement.
- 3. You have the right to cancel your course of instruction, without any penalty or obligation, through attendance at the first-class session (the Course Start Date on p. 1 of Enrollment Agreement) or seven days after enrollment (the execution date of Enrollment Agreement), whichever comes later.
- 4. If the Enrollment Agreement is canceled, the school will refund any money he/she paid, less the registration and course materials received by the student within 30 days after the notice of cancellation is received.

Student's Initials	Date	Initial only after you have had sufficient time
		to read and understand the information.



SCHOOL PERFORMANCE FACT SHEET CALENDAR YEARS 2021 & 2022

JavaScript Development Short Course Online (60 Hours)

Cost of Educational Program

Total charges for the program for students completing on-time in year of 2021: \$3,950 Total charges for the program for students completing on-time in year of 2022: \$3,950 Total charges may be higher for students that do not complete on-time.

i otai chai ges may be	iligher for studen	is that do not complete on-time.
Student's Initials	Date	Initial only after you have had sufficient time to read and understand the information.
	nined that this ins	eligible for federal student loans. The U.S. Department of titution does not meet the criteria that would allow its ograms.
Student's Initials	Date	Initial only after you have had sufficient time to read and understand the information.

On-time Completion Rates (Graduation rates)

(includes data for the two calendar years prior to reporting)

Calendar Year	Number of Students Who Began the Program ¹	Students Available for Graduation ²	Number of On-time Graduates ³	On-time Completion Rate ⁴
2021	24	24	21	88%
2022	13	13	8	62%

Student's Initials	Date	Initial only after you have had sufficient time
		to read and understand the information

Job Placement Rates

(includes data for the two calendar years prior to reporting)

	endar ear	Number of Students Who Began the Program ¹	Number of On-Time Graduates ³	Graduates Available for Employment ⁷	Graduates Employed in the Field ⁹	Placement Rate % Employed in the Field
2	021	-	-	-	-	-
2	022	-	-	-	-	-



If you have any questions about how the data reflected on the above charts was gathered, if you want a list of employment positions determined to be within the field for any specific program for which statistics are reported above, or if you want a list of objective sources of information used to substantiate the salary disclosure reported above, please speak with an Admissions Producer.

Gainful employment categories

(includes data for the two calendar years prior to reporting)

Part Time vs. Full Time Employment

Calendar Year	Graduates Employed in the field 20 to 29 hours per week	Graduates Employed in the field at least 30 hours per week	Total Graduates Employed in the Field
2021	-	-	-
2022	-	-	-

Not applicable. This program does not lead to employment.

Single Position vs. Concurrent Aggregated Positions

Calendar Year	Graduates Employed in field in a single position	Graduates Employed in the field in concurrent aggregated positions	Total Graduates Employed in the Field
2021	-	-	-
2022	-	-	-

Not applicable. This program does not lead to employment.

Self-Employed/Freelance Positions

Calendar Year	Graduates Employed who are self-employed or working freelance	Total Graduates Employed in the Field
2021	-	-
2022	<u>.</u>	-

Not applicable. This program does not lead to employment.

Institutional Employment

Calendar	Graduates Employed who are employed by this institution, an employer owned by the institution, or an employer who shares ownership with the institution	Total Graduates Year Employed in the Field
2021	-	-
2022	-	-

Student's Initia	lsDate		Initial only	, after you	have had suffice	cient time
General Assembly	San Francisco, CA	+1 (415) 592-6	385 sf@genera	llassemb.ly	generalassemb.ly	7



to read and understand the information.

License Examination Passage Rates

(includes data for the two calendar years prior to reporting)

Calendar Year	First Available Exam Date ¹⁴	No of Graduates in Calendar Year	No. of Graduates Taking Exam ¹³	No. who Passed First Available Exam ¹⁶	No. who Failed First Available Exam	Passage Rate ¹⁵
2021	-	-	-	-	-	-
2022	-	-	-	-	-	-

Not applicable. This course does not have any licensure examinations as part of its educational goals.

Student's Initials	Date	Initial only after you have had sufficient time
		to read and understand the information.

Salary and Wage Information

Calendar	Graduates Available for Employment ⁷	Graduates Employed in the Field ⁹	Annual Salary Reported by Year Graduates Employed in the Field ¹¹
2021	-	-	-
2022			


Not applicable. This program does not lead to employment.

Student's Initials	Date	Initial only after you have had sufficient time
		to read and understand the information.

If you have any questions about how the data reflected on the above charts was gathered, if you want a list of employment positions determined to be within the field for any specific program for which statistics are reported above, or if you want a list of objective sources of information used to substantiate the salary disclosure reported above, please speak with an Admissions Producer.

This fact sheet is filed with the Bureau for Private Postsecondary Education. Regardless of any information you may have relating to completion rates, placement rates, starting salaries, or license exam passage rates, this fact sheet contains the information as calculated pursuant to state law.

Any questions a student may have regarding this fact sheet that have not been satisfactorily answered by the institution may be directed to the Bureau for Private Postsecondary Education at 1747 N. Market Blvd., Suite 225, Sacramento, CA 95834, www.bppe.ca.gov, toll- free telephone number (888) 370-7589 or by fax (916) 263-1897.





I have read and understand this School Performance Fact Sheet. The School Performance Fact Sheet was reviewed and discussed with a school official prior to signing an enrollment agreement of the second sec					
Printed Name of Student					
Signature of Student	Date				

Date

Definitions

¹ Number of Students Who Began the Program

The number of students who began a program who were scheduled to complete the program within 100% of the published program length within the reporting calendar year and excludes all students who canceled during the cancellation period.

² Students Available for Graduation

Signature and Title of School Official

The number of students who began the program minus the number of students who have died, been incarcerated, or been called to active military duty.

³ Number of On-Time Graduates

The number of students who completed the program within 100% of the published program length within the reporting calendar year.

⁴On-Time Completion Rate

The number of on-time graduates divided by the number of students available for graduation.

5 150% Graduates

The number of students who completed the program within 150% of the program length (includes on-time graduates)—not applicable for GA.

⁶ 150% Completion Rate


The number of students who completed the program in the reported calendar year within 150% of the published program length, including on-time graduates, divided by the number of students available for graduation - not applicable for GA.

⁷ Graduates Available for Employment

The number of graduates minus the number of graduates unavailable for employment.

⁸ Graduates Unavailable for Employment

The graduates who, after graduation, die, become incarcerated, are called to active military duty, General Assembly | San Francisco, CA | +1 (415) 592-6885 | sf@generalassemb.ly | generalassemb.ly





are international students that leave the United States or do not have a visa allowing employment in the United States, or are continuing their education in an accredited or bureauapproved postsecondary institution.

⁹ Graduates Employed in the Field

Graduates who beginning within six months after a student completes the applicable educational program are gainfully employed, whose employment has been reported, and for whom the institution has documented verification of employment. For occupations for which the state requires passing an examination, the six-month period begins after the announcement of the examination results for the first examination available after a student completes an applicable educational program.

¹⁰ Placement Rate Employed in the Field

Calculated by dividing the number of graduates gainfully employed in the field by the number of graduates available for employment.

¹¹ Salary

As reported by the graduate or graduate's employer.

¹² No Salary Information Reported

The number of graduates for whom, after making reasonable attempts, the school was not able to obtain salary information.

¹³ Number of Graduates Taking Exam

The number of graduates who took the first available exam in the reported calendar year - not applicable for GA.

¹⁴ First Available Exam Date

The date for the first available exam after a student completed a program - not applicable for GA.

¹⁵ Passage Rate

The rate calculated by dividing the number of graduates who passed the exam by the number of graduates who took the reported licensing exam - not applicable for GA.

¹⁶ Number Who Passed First Available Exam

The number of graduates who took and passed the first available licensing exam after completing the program - not applicable for GA.



Student's Right to Cancel

- 1. Cancellation occurs when the student provides a written notice of cancellation at the address of attendance stated on the enrollment agreement. This can be done by email or by hand delivery. The written notice of cancellation, if sent by mail, is effective when deposited in the mail properly addressed with proper postage.
- 2. The written notice of cancellation need not take any particular form and, however expressed, it is effective if it shows that the student no longer wishes to be bound by the Enrollment Agreement.
- 3. You have the right to cancel your course of instruction, without any penalty or obligation, through attendance at the first-class session (the Course Start Date on p. 1 of Enrollment Agreement) or seven days after enrollment (the execution date of Enrollment Agreement), whichever comes later.
- 4. If the Enrollment Agreement is canceled, the school will refund any money he/she paid, less the registration and course materials received by the student within 30 days after the notice of cancellation is received.

Student's Initials	Date	Initial only after you have had sufficient time
		to read and understand the information.



SCHOOL PERFORMANCE FACT SHEET CALENDAR YEARS 2021 & 2022

Product Management Short Course Online (40 Hours)

Cost of Educational Program

Total charges for the program for students completing on-time in year of 2021: \$3,950 Total charges for the program for students completing on-time in year of 2022: \$3,950 Total charges may be higher for students that do not complete on-time.

Student's Initials	Date	Initial only after you have had sufficient time to read and understand the information.
	nined that this ins	eligible for federal student loans. The U.S. Department of titution does not meet the criteria that would allow its rograms.
Student's Initials	Date	Initial only after you have had sufficient time to read and understand the information.
Total charges may be	nigher for studen	its that do not complete on-time.

On-time Completion Rates (Graduation rates)

(includes data for the two calendar years prior to reporting)

Calendar Year	Number of Students Who Began the Program ¹	Students Available for Graduation ²	Number of On-time Graduates ³	On-time Completion Rate ⁴
2021	90	90	80	89%
2022	71	71	61	86%

Student's Initials	Date	Initial only after you have had sufficient time
		to read and understand the information.

Job Placement Rates

(includes data for the two calendar years prior to reporting)

Calend Yea		Number of Students Who Began the Program ¹	Number of On-Time Graduates ³	Graduates Available for Employment ⁷	Graduates Employed in the Field ⁹	Placement Rate % Employed in the Field
202	21	-	-	-	-	-
20	22	-	-	-	-	-



If you have any questions about how the data reflected on the above charts was gathered, if you want a list of employment positions determined to be within the field for any specific program for which statistics are reported above, or if you want a list of objective sources of information used to substantiate the salary disclosure reported above, please speak with an Admissions Producer.

Gainful employment categories

(includes data for the two calendar years prior to reporting)

Part Time vs. Full Time Employment

Calendar Year	Graduates Employed in the field 20 to 29 hours per week	Graduates Employed in the field at least 30 hours per week	Total Graduates Employed in the Field
2021	-	-	-
2022	-	-	-

Not applicable. This program does not lead to employment.

Single Position vs. Concurrent Aggregated Positions

Calendar Year	Graduates Employed in field in a single position	Graduates Employed in the field in concurrent aggregated positions	Total Graduates Employed in the Field
2021	-	-	-
2022	-	-	-

Not applicable. This program does not lead to employment.

Self-Employed/Freelance Positions

Calendar Year	Graduates Employed who are self-employed or working freelance	Total Graduates Employed in the Field
2021	-	-
2022	<u>.</u>	-

Not applicable. This program does not lead to employment.

Institutional Employment

Calendar	Graduates Employed who are employed by this institution, an employer owned by the institution, or an employer who shares ownership with the institution	Total Graduates Year Employed in the Field
2021	-	-
2022	-	-

Student's Initia	lsDate		Initial only	, after you	have had suffice	cient time
General Assembly	San Francisco, CA	+1 (415) 592-6	385 sf@genera	llassemb.ly	generalassemb.ly	7



to read and understand the information.

License Examination Passage Rates

(includes data for the two calendar years prior to reporting)

Calendar Year	First Available Exam Date ¹⁴	No of Graduates in Calendar Year	No. of Graduates Taking Exam ¹³	No. who Passed First Available Exam ¹⁶	No. who Failed First Available Exam	Passage Rate ¹⁵
2021	-	-	-	-	-	-
2022	-	-	-	-	-	-

Not applicable. This course does not have any licensure examinations as part of its educational goals.

Student's Initials	Date	Initial only after you have had sufficient time
		to read and understand the information.

Salary and Wage Information

Calendar	Graduates Available for Employment ⁷	Graduates Employed in the Field ⁹	Annual Salary Reported by Year Graduates Employed in the Field ¹¹
2021	-	-	-
2022			


Not applicable. This program does not lead to employment.

Student's Initials	Date	Initial only after you have had sufficient time
		to read and understand the information.

If you have any questions about how the data reflected on the above charts was gathered, if you want a list of employment positions determined to be within the field for any specific program for which statistics are reported above, or if you want a list of objective sources of information used to substantiate the salary disclosure reported above, please speak with an Admissions Producer.

This fact sheet is filed with the Bureau for Private Postsecondary Education. Regardless of any information you may have relating to completion rates, placement rates, starting salaries, or license exam passage rates, this fact sheet contains the information as calculated pursuant to state law.

Any questions a student may have regarding this fact sheet that have not been satisfactorily answered by the institution may be directed to the Bureau for Private Postsecondary Education at 1747 N. Market Blvd., Suite 225, Sacramento, CA 95834, www.bppe.ca.gov, toll- free telephone number (888) 370-7589 or by fax (916) 263-1897.





I have read and understand this School Performance Fact Sheet. The School Performance Fact Sheet was reviewed and discussed with a school official prior to signing an enrollment agreement			
Printed Name of Student			
Signature of Student	Date		

Date

Definitions

¹ Number of Students Who Began the Program

The number of students who began a program who were scheduled to complete the program within 100% of the published program length within the reporting calendar year and excludes all students who canceled during the cancellation period.

² Students Available for Graduation

Signature and Title of School Official

The number of students who began the program minus the number of students who have died, been incarcerated, or been called to active military duty.

³ Number of On-Time Graduates

The number of students who completed the program within 100% of the published program length within the reporting calendar year.

⁴On-Time Completion Rate

The number of on-time graduates divided by the number of students available for graduation.

5 150% Graduates

The number of students who completed the program within 150% of the program length (includes on-time graduates)—not applicable for GA.

⁶ 150% Completion Rate


The number of students who completed the program in the reported calendar year within 150% of the published program length, including on-time graduates, divided by the number of students available for graduation - not applicable for GA.

⁷ Graduates Available for Employment

The number of graduates minus the number of graduates unavailable for employment.

⁸ Graduates Unavailable for Employment

The graduates who, after graduation, die, become incarcerated, are called to active military duty, General Assembly | San Francisco, CA | +1 (415) 592-6885 | sf@generalassemb.ly | generalassemb.ly





are international students that leave the United States or do not have a visa allowing employment in the United States, or are continuing their education in an accredited or bureauapproved postsecondary institution.

⁹ Graduates Employed in the Field

Graduates who beginning within six months after a student completes the applicable educational program are gainfully employed, whose employment has been reported, and for whom the institution has documented verification of employment. For occupations for which the state requires passing an examination, the six-month period begins after the announcement of the examination results for the first examination available after a student completes an applicable educational program.

¹⁰ Placement Rate Employed in the Field

Calculated by dividing the number of graduates gainfully employed in the field by the number of graduates available for employment.

¹¹ Salary

As reported by the graduate or graduate's employer.

¹² No Salary Information Reported

The number of graduates for whom, after making reasonable attempts, the school was not able to obtain salary information.

¹³ Number of Graduates Taking Exam

The number of graduates who took the first available exam in the reported calendar year - not applicable for GA.

¹⁴ First Available Exam Date

The date for the first available exam after a student completed a program - not applicable for GA.

¹⁵ Passage Rate

The rate calculated by dividing the number of graduates who passed the exam by the number of graduates who took the reported licensing exam - not applicable for GA.

¹⁶ Number Who Passed First Available Exam

The number of graduates who took and passed the first available licensing exam after completing the program - not applicable for GA.



Student's Right to Cancel

- 1. Cancellation occurs when the student provides a written notice of cancellation at the address of attendance stated on the enrollment agreement. This can be done by email or by hand delivery. The written notice of cancellation, if sent by mail, is effective when deposited in the mail properly addressed with proper postage.
- 2. The written notice of cancellation need not take any particular form and, however expressed, it is effective if it shows that the student no longer wishes to be bound by the Enrollment Agreement.
- 3. You have the right to cancel your course of instruction, without any penalty or obligation, through attendance at the first-class session (the Course Start Date on p. 1 of Enrollment Agreement) or seven days after enrollment (the execution date of Enrollment Agreement), whichever comes later.
- 4. If the Enrollment Agreement is canceled, the school will refund any money he/she paid, less the registration and course materials received by the student within 30 days after the notice of cancellation is received.

Student's Initials	Date	Initial only after you have had sufficient time
		to read and understand the information.



SCHOOL PERFORMANCE FACT SHEET CALENDAR YEARS 2021 & 2022

User Experience Design Short Course Online (40 Hours)

Cost of Educational Program

Total charges for the program for students completing on-time in year of 2021: \$3,950 Total charges for the program for students completing on-time in year of 2022: \$3,950 Total charges may be higher for students that do not complete on-time.

Total charges may be	inglier for student	s that do not complete on time.
Student's Initials	Date	Initial only after you have had sufficient time to read and understand the information.
Federal Aid		
	nined that this inst	ligible for federal student loans. The U.S. Department of itution does not meet the criteria that would allow its ograms.
Student's Initials	Date	Initial only after you have had sufficient time to read and understand the information.

On-time Completion Rates (Graduation rates)

(includes data for the two calendar years prior to reporting)

Calendar Year	Number of Students Who Began the Program ¹	Students Available for Graduation ²	Number of On-time Graduates ³	On-time Completion Rate ⁴
2021	163	163	135	83%

Student's Initials	Date	Initial only after you have had sufficient time
		to read and understand the information

Job Placement Rates

(includes data for the two calendar years prior to reporting)

Calend Yea		Number of Students Who Began the Program ¹	Number of On-Time Graduates ³	Graduates Available for Employment ⁷	Graduates Employed in the Field ⁹	Placement Rate % Employed in the Field
202	21	-	-	-	-	-
20	22	-	-	-	-	-



If you have any questions about how the data reflected on the above charts was gathered, if you want a list of employment positions determined to be within the field for any specific program for which statistics are reported above, or if you want a list of objective sources of information used to substantiate the salary disclosure reported above, please speak with an Admissions Producer.

Gainful employment categories

(includes data for the two calendar years prior to reporting)

Part Time vs. Full Time Employment

Calendar Year	Graduates Employed in the field 20 to 29 hours per week	Graduates Employed in the field at least 30 hours per week	Total Graduates Employed in the Field
2021	-	-	-
2022	-	-	-

Not applicable. This program does not lead to employment.

Single Position vs. Concurrent Aggregated Positions

Calendar Year	Graduates Employed in field in a single position	Graduates Employed in the field in concurrent aggregated positions	Total Graduates Employed in the Field
2021	-	-	-
2022	-	-	-

Not applicable. This program does not lead to employment.

Self-Employed/Freelance Positions

Calendar Year	Graduates Employed who are self-employed or working freelance	Total Graduates Employed in the Field
2021	-	-
2022	<u>.</u>	-

Not applicable. This program does not lead to employment.

Institutional Employment

Calendar	Graduates Employed who are employed by this institution, an employer owned by the institution, or an employer who shares ownership with the institution	Total Graduates Year Employed in the Field
2021	-	-
2022	-	-

Student's Initia	lsDate	<u> </u>	Initial only	, after you	ı have had suffi	cient time
General Assembly	San Francisco, CA	+1 (415) 592-68	885 sf@genera	lassemb.ly	generalassemb.ly	У



to read and understand the information.

License Examination Passage Rates

(includes data for the two calendar years prior to reporting)

Calendar Year	First Available Exam Date ¹⁴	No of Graduates in Calendar Year	No. of Graduates Taking Exam ¹³	No. who Passed First Available Exam ¹⁶	No. who Failed First Available Exam	Passage Rate ¹⁵
2021	-	-	-	-	-	-
2022	-	-	-	-	-	-

Not applicable. This course does not have any licensure examinations as part of its educational goals.

Student's Initials	Date	Initial only after you have had sufficient time
		to read and understand the information.

Salary and Wage Information

Calendar	Graduates Available for Employment ⁷	Graduates Employed in the Field ⁹	Annual Salary Reported by Year Graduates Employed in the Field ¹¹
2021	-	-	-
2022			


Not applicable. This program does not lead to employment.

Student's Initials	Date	Initial only after you have had sufficient time
		to read and understand the information.

If you have any questions about how the data reflected on the above charts was gathered, if you want a list of employment positions determined to be within the field for any specific program for which statistics are reported above, or if you want a list of objective sources of information used to substantiate the salary disclosure reported above, please speak with an Admissions Producer.

This fact sheet is filed with the Bureau for Private Postsecondary Education. Regardless of any information you may have relating to completion rates, placement rates, starting salaries, or license exam passage rates, this fact sheet contains the information as calculated pursuant to state law.

Any questions a student may have regarding this fact sheet that have not been satisfactorily answered by the institution may be directed to the Bureau for Private Postsecondary Education at 1747 N. Market Blvd., Suite 225, Sacramento, CA 95834, www.bppe.ca.gov, toll- free telephone number (888) 370-7589 or by fax (916) 263-1897.





I have read and understand this School Performance Fact Sheet. The School Performance Fact Sheet was reviewed and discussed with a school official prior to signing an enrollment agreement			
Printed Name of Student			
Signature of Student	Date		

Date

Definitions

¹ Number of Students Who Began the Program

The number of students who began a program who were scheduled to complete the program within 100% of the published program length within the reporting calendar year and excludes all students who canceled during the cancellation period.

² Students Available for Graduation

Signature and Title of School Official

The number of students who began the program minus the number of students who have died, been incarcerated, or been called to active military duty.

³ Number of On-Time Graduates

The number of students who completed the program within 100% of the published program length within the reporting calendar year.

⁴On-Time Completion Rate

The number of on-time graduates divided by the number of students available for graduation.

5 150% Graduates

The number of students who completed the program within 150% of the program length (includes on-time graduates)—not applicable for GA.

⁶ 150% Completion Rate


The number of students who completed the program in the reported calendar year within 150% of the published program length, including on-time graduates, divided by the number of students available for graduation - not applicable for GA.

⁷ Graduates Available for Employment

The number of graduates minus the number of graduates unavailable for employment.

⁸ Graduates Unavailable for Employment

The graduates who, after graduation, die, become incarcerated, are called to active military duty, General Assembly | San Francisco, CA | +1 (415) 592-6885 | sf@generalassemb.ly | generalassemb.ly





are international students that leave the United States or do not have a visa allowing employment in the United States, or are continuing their education in an accredited or bureauapproved postsecondary institution.

⁹ Graduates Employed in the Field

Graduates who beginning within six months after a student completes the applicable educational program are gainfully employed, whose employment has been reported, and for whom the institution has documented verification of employment. For occupations for which the state requires passing an examination, the six-month period begins after the announcement of the examination results for the first examination available after a student completes an applicable educational program.

¹⁰ Placement Rate Employed in the Field

Calculated by dividing the number of graduates gainfully employed in the field by the number of graduates available for employment.

¹¹ Salary

As reported by the graduate or graduate's employer.

¹² No Salary Information Reported

The number of graduates for whom, after making reasonable attempts, the school was not able to obtain salary information.

¹³ Number of Graduates Taking Exam

The number of graduates who took the first available exam in the reported calendar year - not applicable for GA.

¹⁴ First Available Exam Date

The date for the first available exam after a student completed a program - not applicable for GA.

¹⁵ Passage Rate

The rate calculated by dividing the number of graduates who passed the exam by the number of graduates who took the reported licensing exam - not applicable for GA.

¹⁶ Number Who Passed First Available Exam

The number of graduates who took and passed the first available licensing exam after completing the program - not applicable for GA.



- 1. Cancellation occurs when the student provides a written notice of cancellation at the address of attendance stated on the enrollment agreement. This can be done by email or by hand delivery. The written notice of cancellation, if sent by mail, is effective when deposited in the mail properly addressed with proper postage.
- 2. The written notice of cancellation need not take any particular form and, however expressed, it is effective if it shows that the student no longer wishes to be bound by the Enrollment Agreement.
- 3. You have the right to cancel your course of instruction, without any penalty or obligation, through attendance at the first-class session (the Course Start Date on p. 1 of Enrollment Agreement) or seven days after enrollment (the execution date of Enrollment Agreement), whichever comes later.
- 4. If the Enrollment Agreement is canceled, the school will refund any money he/she paid, less the registration and course materials received by the student within 30 days after the notice of cancellation is received.

Student's Initials	Date	Initial only after you have had sufficient time
		to read and understand the information.



SCHOOL PERFORMANCE FACT SHEET CALENDAR YEARS 2021 & 2022

Visual Design Short Course Online (32 Hours)

Cost of Educational Program

Total charges for the program for students completing on-time in year of 2021: \$2,800 Total charges for the program for students completing on-time in year of 2022: \$2,800 Total charges may be higher for students that do not complete on-time.

Student's Initials	Date	Initial only after you have had sufficient time to read and understand the information.
Federal Aid		
Ctudents at Conoral A	acambler and not a	disciple for foderal student leans. The U.C. Department of
Students at General A	ssembly are not e	eligible for federal student loans. The U.S. Department of
	ined that this ins	titution does not meet the criteria that would allow its

On-time Completion Rates (Graduation rates)

(includes data for the two calendar years prior to reporting)

C	alendar Year	Number of Students Who Began the Program ¹	Students Available for Graduation ²	Number of On-time Graduates ³	On-time Completion Rate ⁴
	2021	67	67	52	78%
	2022	39	39	33	85%

Student's Initials	Date	Initial only after you have had sufficient time
		to read and understand the information.

Job Placement Rates

(includes data for the two calendar years prior to reporting)

	endar ear	Number of Students Who Began the Program ¹	Number of On-Time Graduates ³	Graduates Available for Employment ⁷	Graduates Employed in the Field ⁹	Placement Rate % Employed in the Field
2	021	-	-	-	-	-
2	022	-	-	-	-	-



If you have any questions about how the data reflected on the above charts was gathered, if you want a list of employment positions determined to be within the field for any specific program for which statistics are reported above, or if you want a list of objective sources of information used to substantiate the salary disclosure reported above, please speak with an Admissions Producer.

Gainful employment categories

(includes data for the two calendar years prior to reporting)

Part Time vs. Full Time Employment

Calendar Year	Graduates Employed in the field 20 to 29 hours per week	Graduates Employed in the field at least 30 hours per week	Total Graduates Employed in the Field
2021	-	-	-
2022	-	-	-

Not applicable. This program does not lead to employment.

Single Position vs. Concurrent Aggregated Positions

Calendar Year	Graduates Employed in field in a single position	Graduates Employed in the field in concurrent aggregated positions	Total Graduates Employed in the Field
2021	-	-	-
2022	-	-	-

Not applicable. This program does not lead to employment.

Self-Employed/Freelance Positions

Calendar Year	Graduates Employed who are self-employed or working freelance	Total Graduates Employed in the Field
2021	-	-
2022	<u>.</u>	-

Not applicable. This program does not lead to employment.

Institutional Employment

Calendar	Graduates Employed who are employed by this institution, an employer owned by the institution, or an employer who shares ownership with the institution	Total Graduates Year Employed in the Field
2021	-	-
2022	-	-

Student's Initia	lsDate		Initial only	, after you	have had suffice	cient time
General Assembly	San Francisco, CA	+1 (415) 592-6	385 sf@genera	llassemb.ly	generalassemb.ly	7



to read and understand the information.

License Examination Passage Rates

(includes data for the two calendar years prior to reporting)

Calendar Year	First Available Exam Date ¹⁴	No of Graduates in Calendar Year	No. of Graduates Taking Exam ¹³	No. who Passed First Available Exam ¹⁶	No. who Failed First Available Exam	Passage Rate ¹⁵
2021	-	-	-	-	-	-
2022	-	-	-	-	-	-

Not applicable. This course does not have any licensure examinations as part of its educational goals.

Student's Initials	Date	Initial only after you have had sufficient time
		to read and understand the information.

Salary and Wage Information

Calendar	Graduates Available for Employment ⁷	Graduates Employed in the Field ⁹	Annual Salary Reported by Year Graduates Employed in the Field ¹¹
2021	-	-	-
2022			


Not applicable. This program does not lead to employment.

Student's Initials	Date	Initial only after you have had sufficient time
		to read and understand the information.

If you have any questions about how the data reflected on the above charts was gathered, if you want a list of employment positions determined to be within the field for any specific program for which statistics are reported above, or if you want a list of objective sources of information used to substantiate the salary disclosure reported above, please speak with an Admissions Producer.

This fact sheet is filed with the Bureau for Private Postsecondary Education. Regardless of any information you may have relating to completion rates, placement rates, starting salaries, or license exam passage rates, this fact sheet contains the information as calculated pursuant to state law.

Any questions a student may have regarding this fact sheet that have not been satisfactorily answered by the institution may be directed to the Bureau for Private Postsecondary Education at 1747 N. Market Blvd., Suite 225, Sacramento, CA 95834, www.bppe.ca.gov, toll- free telephone number (888) 370-7589 or by fax (916) 263-1897.





I have read and understand this School Performance Fact Sheet. The School Performance Fact Sheet was reviewed and discussed with a school official prior to signing an enrollment agreemen			
Printed Name of Student			
Signature of Student	Date		

Date

Definitions

¹ Number of Students Who Began the Program

The number of students who began a program who were scheduled to complete the program within 100% of the published program length within the reporting calendar year and excludes all students who canceled during the cancellation period.

² Students Available for Graduation

Signature and Title of School Official

The number of students who began the program minus the number of students who have died, been incarcerated, or been called to active military duty.

³ Number of On-Time Graduates

The number of students who completed the program within 100% of the published program length within the reporting calendar year.

⁴On-Time Completion Rate

The number of on-time graduates divided by the number of students available for graduation.

5 150% Graduates

The number of students who completed the program within 150% of the program length (includes on-time graduates)—not applicable for GA.

⁶ 150% Completion Rate


The number of students who completed the program in the reported calendar year within 150% of the published program length, including on-time graduates, divided by the number of students available for graduation - not applicable for GA.

⁷ Graduates Available for Employment

The number of graduates minus the number of graduates unavailable for employment.

⁸ Graduates Unavailable for Employment

The graduates who, after graduation, die, become incarcerated, are called to active military duty, General Assembly | San Francisco, CA | +1 (415) 592-6885 | sf@generalassemb.ly | generalassemb.ly





are international students that leave the United States or do not have a visa allowing employment in the United States, or are continuing their education in an accredited or bureauapproved postsecondary institution.

⁹ Graduates Employed in the Field

Graduates who beginning within six months after a student completes the applicable educational program are gainfully employed, whose employment has been reported, and for whom the institution has documented verification of employment. For occupations for which the state requires passing an examination, the six-month period begins after the announcement of the examination results for the first examination available after a student completes an applicable educational program.

¹⁰ Placement Rate Employed in the Field

Calculated by dividing the number of graduates gainfully employed in the field by the number of graduates available for employment.

¹¹ Salary

As reported by the graduate or graduate's employer.

¹² No Salary Information Reported

The number of graduates for whom, after making reasonable attempts, the school was not able to obtain salary information.

¹³ Number of Graduates Taking Exam

The number of graduates who took the first available exam in the reported calendar year - not applicable for GA.

¹⁴ First Available Exam Date

The date for the first available exam after a student completed a program - not applicable for GA.

¹⁵ Passage Rate

The rate calculated by dividing the number of graduates who passed the exam by the number of graduates who took the reported licensing exam - not applicable for GA.

¹⁶ Number Who Passed First Available Exam

The number of graduates who took and passed the first available licensing exam after completing the program - not applicable for GA.



- 1. Cancellation occurs when the student provides a written notice of cancellation at the address of attendance stated on the enrollment agreement. This can be done by email or by hand delivery. The written notice of cancellation, if sent by mail, is effective when deposited in the mail properly addressed with proper postage.
- 2. The written notice of cancellation need not take any particular form and, however expressed, it is effective if it shows that the student no longer wishes to be bound by the Enrollment Agreement.
- 3. You have the right to cancel your course of instruction, without any penalty or obligation, through attendance at the first-class session (the Course Start Date on p. 1 of Enrollment Agreement) or seven days after enrollment (the execution date of Enrollment Agreement), whichever comes later.
- 4. If the Enrollment Agreement is canceled, the school will refund any money he/she paid, less the registration and course materials received by the student within 30 days after the notice of cancellation is received.

Student's Initials	Date	Initial only after you have had sufficient time
		to read and understand the information.



SCHOOL PERFORMANCE FACT SHEET CALENDAR YEARS 2021 & 2022

Cybersecurity for Developers Short Course Online (40 Hours)

Cost of Educational Program

Total charges for the program for students completing on-time in year of 2021: \$3,950 Total charges for the program for students completing on-time in year of 2022: \$3,950 Total charges may be higher for students that do not complete on-time.

Student's Initials	Date	Initial only after you have had sufficient time to read and understand the information.
	nined that this inst	igible for federal student loans. The U.S. Department of itution does not meet the criteria that would allow its ograms.
Student's Initials	Date	Initial only after you have had sufficient time to read and understand the information.

On-time Completion Rates (Graduation rates)

(includes data for the two calendar years prior to reporting)

Calendar Year	Number of Students Who Began the Program ¹	Students Available for Graduation ²	Number of On-time Graduates ³	On-time Completion Rate ⁴
2021	0	0	0	0%
2022	0	0	0	0%

Student's Initials	Date	Initial only after you have had sufficient time
		to read and understand the information

Job Placement Rates

(includes data for the two calendar years prior to reporting)

	endar ear	Number of Students Who Began the Program ¹	Number of On-Time Graduates ³	Graduates Available for Employment ⁷	Graduates Employed in the Field ⁹	Placement Rate % Employed in the Field
2	021	-	-	-	-	-
2	022	-	-	-	-	-



If you have any questions about how the data reflected on the above charts was gathered, if you want a list of employment positions determined to be within the field for any specific program for which statistics are reported above, or if you want a list of objective sources of information used to substantiate the salary disclosure reported above, please speak with an Admissions Producer.

Gainful employment categories

(includes data for the two calendar years prior to reporting)

Part Time vs. Full Time Employment

Calendar Year	Graduates Employed in the field 20 to 29 hours per week	Graduates Employed in the field at least 30 hours per week	Total Graduates Employed in the Field
2021	-	-	-
2022	-	-	-

Not applicable. This program does not lead to employment.

Single Position vs. Concurrent Aggregated Positions

Calendar Year	Graduates Employed in field in a single position	Graduates Employed in the field in concurrent aggregated positions	Total Graduates Employed in the Field
2021	-	-	-
2022	-	-	-

Not applicable. This program does not lead to employment.

Self-Employed/Freelance Positions

Calendar Year	Graduates Employed who are self-employed or working freelance	Total Graduates Employed in the Field
2021	-	-
2022	<u>.</u>	-

Not applicable. This program does not lead to employment.

Institutional Employment

Calendar	Graduates Employed who are employed by this institution, an employer owned by the institution, or an employer who shares ownership with the institution	Total Graduates Year Employed in the Field
2021	-	-
2022	-	-

Student's Initia	lsDate		Initial only	, after you	have had suffice	cient time
General Assembly	San Francisco, CA	+1 (415) 592-6	385 sf@genera	llassemb.ly	generalassemb.ly	7



to read and understand the information.

License Examination Passage Rates

(includes data for the two calendar years prior to reporting)

Calendar Year	First Available Exam Date ¹⁴	No of Graduates in Calendar Year	No. of Graduates Taking Exam ¹³	No. who Passed First Available Exam ¹⁶	No. who Failed First Available Exam	Passage Rate ¹⁵
2021	-	-	-	-	-	-
2022	-	-	-	-	-	-

Not applicable. This course does not have any licensure examinations as part of its educational goals.

Student's Initials	Date	Initial only after you have had sufficient time
		to read and understand the information.

Salary and Wage Information

Calendar	Graduates Available for Employment ⁷	Graduates Employed in the Field ⁹	Annual Salary Reported by Year Graduates Employed in the Field ¹¹
2021	-	-	-
2022			


Not applicable. This program does not lead to employment.

Student's Initials	Date	Initial only after you have had sufficient time
		to read and understand the information.

If you have any questions about how the data reflected on the above charts was gathered, if you want a list of employment positions determined to be within the field for any specific program for which statistics are reported above, or if you want a list of objective sources of information used to substantiate the salary disclosure reported above, please speak with an Admissions Producer.

This fact sheet is filed with the Bureau for Private Postsecondary Education. Regardless of any information you may have relating to completion rates, placement rates, starting salaries, or license exam passage rates, this fact sheet contains the information as calculated pursuant to state law.

Any questions a student may have regarding this fact sheet that have not been satisfactorily answered by the institution may be directed to the Bureau for Private Postsecondary Education at 1747 N. Market Blvd., Suite 225, Sacramento, CA 95834, www.bppe.ca.gov, toll- free telephone number (888) 370-7589 or by fax (916) 263-1897.





I have read and understand this School Performance Fact Sheet. The School Performance Fact Sheet was reviewed and discussed with a school official prior to signing an enrollment agreen					
Printed Name of Student					
Signature of Student	Date				

Date

Definitions

¹ Number of Students Who Began the Program

The number of students who began a program who were scheduled to complete the program within 100% of the published program length within the reporting calendar year and excludes all students who canceled during the cancellation period.

² Students Available for Graduation

Signature and Title of School Official

The number of students who began the program minus the number of students who have died, been incarcerated, or been called to active military duty.

³ Number of On-Time Graduates

The number of students who completed the program within 100% of the published program length within the reporting calendar year.

⁴On-Time Completion Rate

The number of on-time graduates divided by the number of students available for graduation.

5 150% Graduates

The number of students who completed the program within 150% of the program length (includes on-time graduates)—not applicable for GA.

⁶ 150% Completion Rate


The number of students who completed the program in the reported calendar year within 150% of the published program length, including on-time graduates, divided by the number of students available for graduation - not applicable for GA.

⁷ Graduates Available for Employment

The number of graduates minus the number of graduates unavailable for employment.

⁸ Graduates Unavailable for Employment

The graduates who, after graduation, die, become incarcerated, are called to active military duty, General Assembly | San Francisco, CA | +1 (415) 592-6885 | sf@generalassemb.ly | generalassemb.ly





are international students that leave the United States or do not have a visa allowing employment in the United States, or are continuing their education in an accredited or bureauapproved postsecondary institution.

⁹ Graduates Employed in the Field

Graduates who beginning within six months after a student completes the applicable educational program are gainfully employed, whose employment has been reported, and for whom the institution has documented verification of employment. For occupations for which the state requires passing an examination, the six-month period begins after the announcement of the examination results for the first examination available after a student completes an applicable educational program.

¹⁰ Placement Rate Employed in the Field

Calculated by dividing the number of graduates gainfully employed in the field by the number of graduates available for employment.

¹¹ Salary

As reported by the graduate or graduate's employer.

¹² No Salary Information Reported

The number of graduates for whom, after making reasonable attempts, the school was not able to obtain salary information.

¹³ Number of Graduates Taking Exam

The number of graduates who took the first available exam in the reported calendar year - not applicable for GA.

¹⁴ First Available Exam Date

The date for the first available exam after a student completed a program - not applicable for GA.

¹⁵ Passage Rate

The rate calculated by dividing the number of graduates who passed the exam by the number of graduates who took the reported licensing exam - not applicable for GA.

¹⁶ Number Who Passed First Available Exam

The number of graduates who took and passed the first available licensing exam after completing the program - not applicable for GA.



- 1. Cancellation occurs when the student provides a written notice of cancellation at the address of attendance stated on the enrollment agreement. This can be done by email or by hand delivery. The written notice of cancellation, if sent by mail, is effective when deposited in the mail properly addressed with proper postage.
- 2. The written notice of cancellation need not take any particular form and, however expressed, it is effective if it shows that the student no longer wishes to be bound by the Enrollment Agreement.
- 3. You have the right to cancel your course of instruction, without any penalty or obligation, through attendance at the first-class session (the Course Start Date on p. 1 of Enrollment Agreement) or seven days after enrollment (the execution date of Enrollment Agreement), whichever comes later.
- 4. If the Enrollment Agreement is canceled, the school will refund any money he/she paid, less the registration and course materials received by the student within 30 days after the notice of cancellation is received.

Student's Initials	Date	Initial only after you have had sufficient time
		to read and understand the information.



SCHOOL PERFORMANCE FACT SHEET CALENDAR YEARS 2021 & 2022

Python Programming Short Course Online (40 Hours)

Cost of Educational Program

Total charges for the program for students completing on-time in year of 2021: \$3,950 Total charges for the program for students completing on-time in year of 2022: \$3,950 Total charges may be higher for students that do not complete on-time.

Total charges may be	inglici ioi stuuch	its that do not complete on time.
Student's Initials	Date	Initial only after you have had sufficient time to read and understand the information.
	nined that this ins	eligible for federal student loans. The U.S. Department of titution does not meet the criteria that would allow its rograms.
Student's Initials	Date	Initial only after you have had sufficient time to read and understand the information.

On-time Completion Rates (Graduation rates)

(includes data for the two calendar years prior to reporting)

Calendar Year	Number of Students Who Began the Program ¹	Students Available for Graduation ²	Number of On-time Graduates ³	On-time Completion Rate ⁴
2021	90	90	75	83%
2022	42	42	35	83%

Student's Initials	Date	Initial only after you have had sufficient time
		to read and understand the information

Job Placement Rates

(includes data for the two calendar years prior to reporting)

Calend Yea		Number of Students Who Began the Program ¹	Number of On-Time Graduates ³	Graduates Available for Employment ⁷	Graduates Employed in the Field ⁹	Placement Rate % Employed in the Field
202	21	-	-	-	-	-
20	22	-	-	-	-	-



If you have any questions about how the data reflected on the above charts was gathered, if you want a list of employment positions determined to be within the field for any specific program for which statistics are reported above, or if you want a list of objective sources of information used to substantiate the salary disclosure reported above, please speak with an Admissions Producer.

Gainful employment categories

(includes data for the two calendar years prior to reporting)

Part Time vs. Full Time Employment

Calendar Year	Graduates Employed in the field 20 to 29 hours per week	Graduates Employed in the field at least 30 hours per week	Total Graduates Employed in the Field
2021	-	-	-
2022	-	-	-

Not applicable. This program does not lead to employment.

Single Position vs. Concurrent Aggregated Positions

Calendar Year	Graduates Employed in field in a single position	Graduates Employed in the field in concurrent aggregated positions	Total Graduates Employed in the Field	
2021	-	-	-	
2022	-	-	-	

Not applicable. This program does not lead to employment.

Self-Employed/Freelance Positions

Calendar Year	Graduates Employed who are self-employed or working freelance	Total Graduates Employed in the Field
2021	-	-
2022	<u>.</u>	-

Not applicable. This program does not lead to employment.

Institutional Employment

Calendar	Graduates Employed who are employed by this institution, an employer owned by the institution, or an employer who shares ownership with the institution	Total Graduates Year Employed in the Field	
2021	-	-	
2022	-	-	

Student's Initia	lsDate		Initial only	, after you	have had suffice	cient time
General Assembly	San Francisco, CA	+1 (415) 592-6	385 sf@genera	llassemb.ly	generalassemb.ly	7



to read and understand the information.

License Examination Passage Rates

(includes data for the two calendar years prior to reporting)

Calendar Year	First Available Exam Date ¹⁴	No of Graduates in Calendar Year	No. of Graduates Taking Exam ¹³	No. who Passed First Available Exam ¹⁶	No. who Failed First Available Exam	Passage Rate ¹⁵
2021	-	-	-	-	-	-
2022	-	-	-	-	-	-

Not applicable. This course does not have any licensure examinations as part of its educational goals.

Student's Initials	Date	Initial only after you have had sufficient time
		to read and understand the information.

Salary and Wage Information

Calendar	Graduates Available for Employment ⁷	Graduates Employed in the Field ⁹	Annual Salary Reported by Year Graduates Employed in the Field 11	
2021	-	-	-	
2022				


Not applicable. This program does not lead to employment.

Student's Initials	Date	Initial only after you have had sufficient time
		to read and understand the information.

If you have any questions about how the data reflected on the above charts was gathered, if you want a list of employment positions determined to be within the field for any specific program for which statistics are reported above, or if you want a list of objective sources of information used to substantiate the salary disclosure reported above, please speak with an Admissions Producer.

This fact sheet is filed with the Bureau for Private Postsecondary Education. Regardless of any information you may have relating to completion rates, placement rates, starting salaries, or license exam passage rates, this fact sheet contains the information as calculated pursuant to state law.

Any questions a student may have regarding this fact sheet that have not been satisfactorily answered by the institution may be directed to the Bureau for Private Postsecondary Education at 1747 N. Market Blvd., Suite 225, Sacramento, CA 95834, www.bppe.ca.gov, toll- free telephone number (888) 370-7589 or by fax (916) 263-1897.





I have read and understand this School Performance Fact Sheet. The School Performance Fact Sheet was reviewed and discussed with a school official prior to signing an enrollment agree.					
Printed Name of Student					
Signature of Student	Date				

Date

Definitions

¹ Number of Students Who Began the Program

The number of students who began a program who were scheduled to complete the program within 100% of the published program length within the reporting calendar year and excludes all students who canceled during the cancellation period.

² Students Available for Graduation

Signature and Title of School Official

The number of students who began the program minus the number of students who have died, been incarcerated, or been called to active military duty.

³ Number of On-Time Graduates

The number of students who completed the program within 100% of the published program length within the reporting calendar year.

⁴On-Time Completion Rate

The number of on-time graduates divided by the number of students available for graduation.

5 150% Graduates

The number of students who completed the program within 150% of the program length (includes on-time graduates)—not applicable for GA.

⁶ 150% Completion Rate


The number of students who completed the program in the reported calendar year within 150% of the published program length, including on-time graduates, divided by the number of students available for graduation - not applicable for GA.

⁷ Graduates Available for Employment

The number of graduates minus the number of graduates unavailable for employment.

⁸ Graduates Unavailable for Employment

The graduates who, after graduation, die, become incarcerated, are called to active military duty, General Assembly | San Francisco, CA | +1 (415) 592-6885 | sf@generalassemb.ly | generalassemb.ly





are international students that leave the United States or do not have a visa allowing employment in the United States, or are continuing their education in an accredited or bureauapproved postsecondary institution.

⁹ Graduates Employed in the Field

Graduates who beginning within six months after a student completes the applicable educational program are gainfully employed, whose employment has been reported, and for whom the institution has documented verification of employment. For occupations for which the state requires passing an examination, the six-month period begins after the announcement of the examination results for the first examination available after a student completes an applicable educational program.

¹⁰ Placement Rate Employed in the Field

Calculated by dividing the number of graduates gainfully employed in the field by the number of graduates available for employment.

¹¹ Salary

As reported by the graduate or graduate's employer.

¹² No Salary Information Reported

The number of graduates for whom, after making reasonable attempts, the school was not able to obtain salary information.

¹³ Number of Graduates Taking Exam

The number of graduates who took the first available exam in the reported calendar year - not applicable for GA.

¹⁴ First Available Exam Date

The date for the first available exam after a student completed a program - not applicable for GA.

¹⁵ Passage Rate

The rate calculated by dividing the number of graduates who passed the exam by the number of graduates who took the reported licensing exam - not applicable for GA.

¹⁶ Number Who Passed First Available Exam

The number of graduates who took and passed the first available licensing exam after completing the program - not applicable for GA.



- 1. Cancellation occurs when the student provides a written notice of cancellation at the address of attendance stated on the enrollment agreement. This can be done by email or by hand delivery. The written notice of cancellation, if sent by mail, is effective when deposited in the mail properly addressed with proper postage.
- 2. The written notice of cancellation need not take any particular form and, however expressed, it is effective if it shows that the student no longer wishes to be bound by the Enrollment Agreement.
- 3. You have the right to cancel your course of instruction, without any penalty or obligation, through attendance at the first-class session (the Course Start Date on p. 1 of Enrollment Agreement) or seven days after enrollment (the execution date of Enrollment Agreement), whichever comes later.
- 4. If the Enrollment Agreement is canceled, the school will refund any money he/she paid, less the registration and course materials received by the student within 30 days after the notice of cancellation is received.

Student's Initials	Date	Initial only after you have had sufficient time
		to read and understand the information.



SCHOOL PERFORMANCE FACT SHEET CALENDAR YEARS 2021 & 2022

React Development Short Course Online (40 Hours)

Cost of Educational Program

Total charges for the program for students completing on-time in year of 2021: \$3,950 Total charges for the program for students completing on-time in year of 2022: \$3,950 Total charges may be higher for students that do not complete on-time.

Total charges may be	ingher for student	is that do not complete on-time.
Student's Initials	Date	Initial only after you have had sufficient time to read and understand the information.
	nined that this inst	ligible for federal student loans. The U.S. Department of citution does not meet the criteria that would allow its ograms.
Student's Initials	Date	Initial only after you have had sufficient time to read and understand the information.

On-time Completion Rates (Graduation rates)

(includes data for the two calendar years prior to reporting)

Calendar Year	Number of Students Who Began the Program ¹	Students Available for Graduation ²	Number of On-time Graduates ³	On-time Completion Rate ⁴
2021	7	7	6	86%
2022	4	4	2	0%

Student's Initials	Date	Initial only after you have had sufficient time
		to read and understand the information

Job Placement Rates

(includes data for the two calendar years prior to reporting)

	endar ear	Number of Students Who Began the Program ¹	Number of On-Time Graduates ³	Graduates Available for Employment ⁷	Graduates Employed in the Field ⁹	Placement Rate % Employed in the Field
2	021	-	-	-	-	-
2	022	-	-	-	-	-



If you have any questions about how the data reflected on the above charts was gathered, if you want a list of employment positions determined to be within the field for any specific program for which statistics are reported above, or if you want a list of objective sources of information used to substantiate the salary disclosure reported above, please speak with an Admissions Producer.

Gainful employment categories

(includes data for the two calendar years prior to reporting)

Part Time vs. Full Time Employment

Calendar Year	Graduates Employed in the field 20 to 29 hours per week	Graduates Employed in the field at least 30 hours per week	Total Graduates Employed in the Field
2021	-	-	-
2022	-	-	-

Not applicable. This program does not lead to employment.

Single Position vs. Concurrent Aggregated Positions

Calendar Year	Graduates Employed in field in a single position	Graduates Employed in the field in concurrent aggregated positions	Total Graduates Employed in the Field
2021	-	-	-
2022	-	-	-

Not applicable. This program does not lead to employment.

Self-Employed/Freelance Positions

Calendar Year	Graduates Employed who are self-employed or working freelance	Total Graduates Employed in the Field
2021	-	-
2022	<u>.</u>	-

Not applicable. This program does not lead to employment.

Institutional Employment

Calendar	Graduates Employed who are employed by this institution, an employer owned by the institution, or an employer who shares ownership with the institution	Total Graduates Year Employed in the Field
2021	-	-
2022	-	-

Student's Initia	lsDate		Initial only	, after you	have had suffice	cient time
General Assembly	San Francisco, CA	+1 (415) 592-6	385 sf@genera	llassemb.ly	generalassemb.ly	7



to read and understand the information.

License Examination Passage Rates

(includes data for the two calendar years prior to reporting)

Calendar Year	First Available Exam Date ¹⁴	No of Graduates in Calendar Year	No. of Graduates Taking Exam ¹³	No. who Passed First Available Exam ¹⁶	No. who Failed First Available Exam	Passage Rate ¹⁵
2021	-	-	-	-	-	-
2022	-	-	-	-	-	-

Not applicable. This course does not have any licensure examinations as part of its educational goals.

Student's Initials	Date	Initial only after you have had sufficient time
		to read and understand the information.

Salary and Wage Information

Calendar	Graduates Available for Employment ⁷	Graduates Employed in the Field ⁹	Annual Salary Reported by Year Graduates Employed in the Field ¹¹
2021	-	-	-
2022			


Not applicable. This program does not lead to employment.

Student's Initials	Date	Initial only after you have had sufficient time
		to read and understand the information.

If you have any questions about how the data reflected on the above charts was gathered, if you want a list of employment positions determined to be within the field for any specific program for which statistics are reported above, or if you want a list of objective sources of information used to substantiate the salary disclosure reported above, please speak with an Admissions Producer.

This fact sheet is filed with the Bureau for Private Postsecondary Education. Regardless of any information you may have relating to completion rates, placement rates, starting salaries, or license exam passage rates, this fact sheet contains the information as calculated pursuant to state law.

Any questions a student may have regarding this fact sheet that have not been satisfactorily answered by the institution may be directed to the Bureau for Private Postsecondary Education at 1747 N. Market Blvd., Suite 225, Sacramento, CA 95834, www.bppe.ca.gov, toll- free telephone number (888) 370-7589 or by fax (916) 263-1897.





I have read and understand this School Performance Fact Sheet. The School Performance Fact Sheet was reviewed and discussed with a school official prior to signing an enrollment agreement of the second sec					
Printed Name of Student					
Signature of Student	Date				

Date

Definitions

¹ Number of Students Who Began the Program

The number of students who began a program who were scheduled to complete the program within 100% of the published program length within the reporting calendar year and excludes all students who canceled during the cancellation period.

² Students Available for Graduation

Signature and Title of School Official

The number of students who began the program minus the number of students who have died, been incarcerated, or been called to active military duty.

³ Number of On-Time Graduates

The number of students who completed the program within 100% of the published program length within the reporting calendar year.

⁴On-Time Completion Rate

The number of on-time graduates divided by the number of students available for graduation.

5 150% Graduates

The number of students who completed the program within 150% of the program length (includes on-time graduates)—not applicable for GA.

⁶ 150% Completion Rate


The number of students who completed the program in the reported calendar year within 150% of the published program length, including on-time graduates, divided by the number of students available for graduation - not applicable for GA.

⁷ Graduates Available for Employment

The number of graduates minus the number of graduates unavailable for employment.

⁸ Graduates Unavailable for Employment

The graduates who, after graduation, die, become incarcerated, are called to active military duty, General Assembly | San Francisco, CA | +1 (415) 592-6885 | sf@generalassemb.ly | generalassemb.ly





are international students that leave the United States or do not have a visa allowing employment in the United States, or are continuing their education in an accredited or bureauapproved postsecondary institution.

⁹ Graduates Employed in the Field

Graduates who beginning within six months after a student completes the applicable educational program are gainfully employed, whose employment has been reported, and for whom the institution has documented verification of employment. For occupations for which the state requires passing an examination, the six-month period begins after the announcement of the examination results for the first examination available after a student completes an applicable educational program.

¹⁰ Placement Rate Employed in the Field

Calculated by dividing the number of graduates gainfully employed in the field by the number of graduates available for employment.

¹¹ Salary

As reported by the graduate or graduate's employer.

¹² No Salary Information Reported

The number of graduates for whom, after making reasonable attempts, the school was not able to obtain salary information.

¹³ Number of Graduates Taking Exam

The number of graduates who took the first available exam in the reported calendar year - not applicable for GA.

¹⁴ First Available Exam Date

The date for the first available exam after a student completed a program - not applicable for GA.

¹⁵ Passage Rate

The rate calculated by dividing the number of graduates who passed the exam by the number of graduates who took the reported licensing exam - not applicable for GA.

¹⁶ Number Who Passed First Available Exam

The number of graduates who took and passed the first available licensing exam after completing the program - not applicable for GA.



- 1. Cancellation occurs when the student provides a written notice of cancellation at the address of attendance stated on the enrollment agreement. This can be done by email or by hand delivery. The written notice of cancellation, if sent by mail, is effective when deposited in the mail properly addressed with proper postage.
- 2. The written notice of cancellation need not take any particular form and, however expressed, it is effective if it shows that the student no longer wishes to be bound by the Enrollment Agreement.
- 3. You have the right to cancel your course of instruction, without any penalty or obligation, through attendance at the first-class session (the Course Start Date on p. 1 of Enrollment Agreement) or seven days after enrollment (the execution date of Enrollment Agreement), whichever comes later.
- 4. If the Enrollment Agreement is canceled, the school will refund any money he/she paid, less the registration and course materials received by the student within 30 days after the notice of cancellation is received.

Student's Initials	Date	Initial only after you have had sufficient time
		to read and understand the information.