


#### Directions to HUONE from Clarke Quay Carpark



1. Upon alighting from the vehicle, turn left and you should see the exit.





2. Turning right, you may cutin between Singapura Clubfor shelter or use thepublic pavement as indicatedby the arrow in the left.





3. Walking further down, you should see "D BLOCK" with HUONE's signage.


4. Continue walking further.You should walk past byHooters.





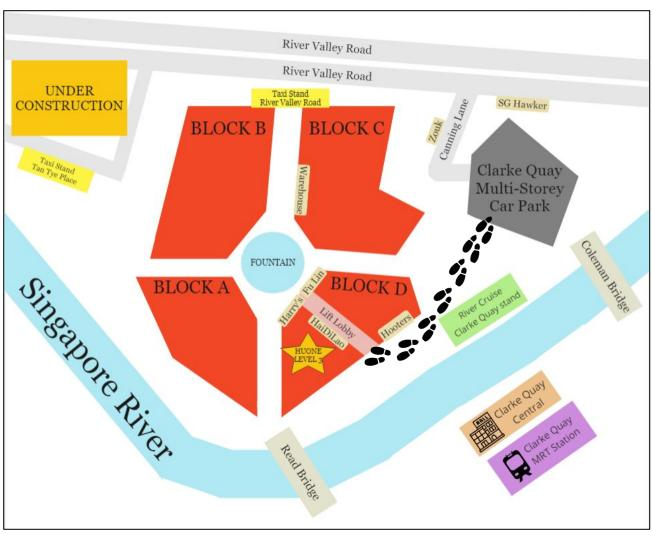
5. Continue walking & you should see a HUONE signage on the left. Make a right turn.





6. Make a left turn and enter the lift to Level 3.





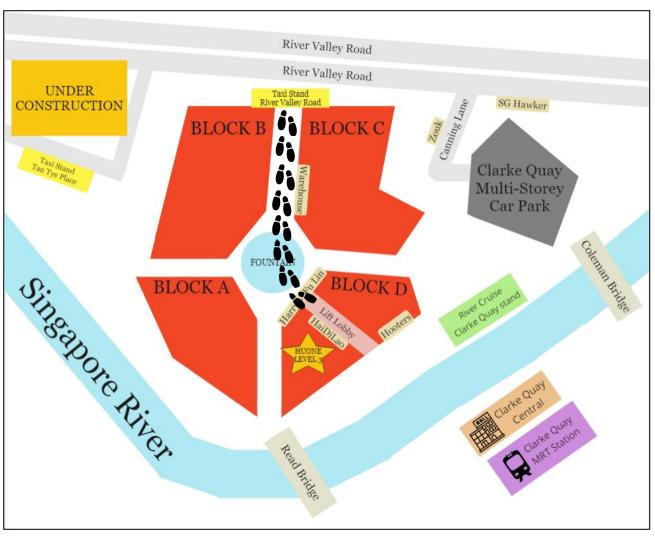
## By Car

## From Central Expressway (CTE) towards the City

- Take Exit 2 onto Havelock Road
- Use the Left Lane to merge onto Havelock Road
- Turn left onto Eu Tong Sen St
- Turn left onto River Valley Road
- Turn left into Canning Lane to get to the Clarke Quay Carpark

## Via Central Expressway (CTE) from Bukit Merah

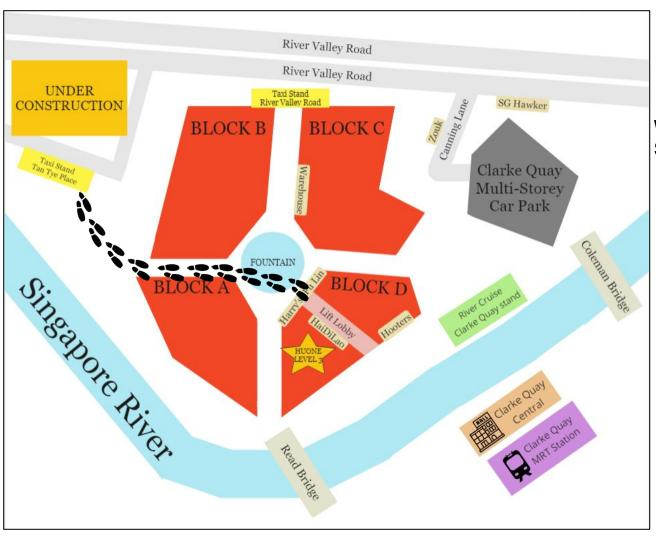
- Take Exit 2 to merge onto Clemenceau Ave
- Turn right onto River Valley
  Road
- Do a U-turn at the end of the road and keep left
- Turn left into Canning Lane to get to the Clarke Quay Carpark





#### Walking from River Valley Road Taxi Stand

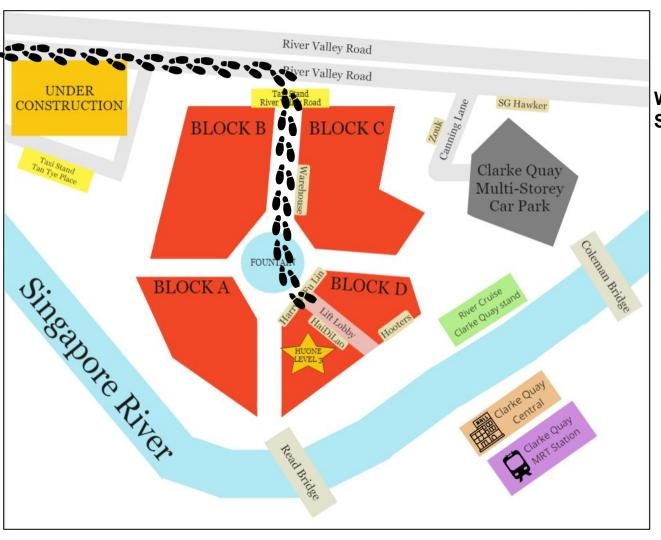
- Drop off at River Valley Road Taxi Stand
- Walk straight towards the Fountain
- Walk straight past the Fountain towards Harry's Bar and Fu Lin
- Walk into the tunnel (Between Harry's Bar and Fu Lin) and take the lift / stairs up to Level 3



## Walking

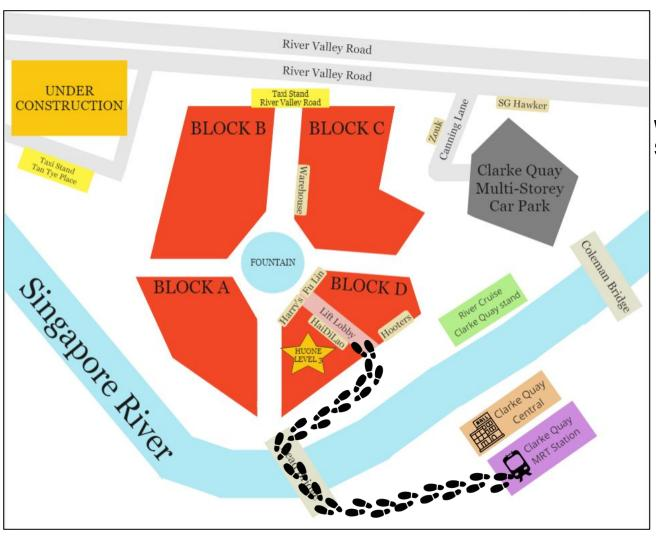
### Walking from Tan Tye Place Taxi Stand

- Drop off at Tan Tye Place Taxi Stand
- Make a left turn upon reaching Tan Tye Place Taxi Stand
- Walk straight towards Block A
- Walk straight past the Fountain and turn right towards Harry's Bar and Fu Lin
- Walk into the tunnel (Between Harry's Bar and Fu Lin) and take the lift / stairs up to Level 3



Walking from Fort Canning MRT Station

- Take Exit A and take the escalator up to the ground floor (exit)
- Make a right turn upon exiting the MRT station and cross the road over to Old Liang Court via the traffic light
- Walk straight down the road to River Valley Road Stand
- Turn right upon reaching River Valley Road Taxi Stand
- Walk straight towards the Fountain
- Walk straight past the Fountain towards Harry's and Fu Lin Bar
- Walk into the tunnel (Between Harry's Bar and Fu Lin) and take the lift / stairs up to Level 3



# Walking

## Walking from Clarke Quay MRT Station

- Take Exit G and take the escalator up to the ground floor
- Make a left turn towards the Central concourse area
- Turn left and exit the Central
- Cross the Read Bridge and turn right at the end of the bridge
- Walk along Block D until you see the Sanchos on your left
- Turn left and take the lift / stairs up to Level 3